SOUTHERN AREA COORDINATION CENTER



PREDICTIVE SERVICES

2016 ANNUAL ACTIVITY REPORT



NC-NCF Maple Springs Fire 2016















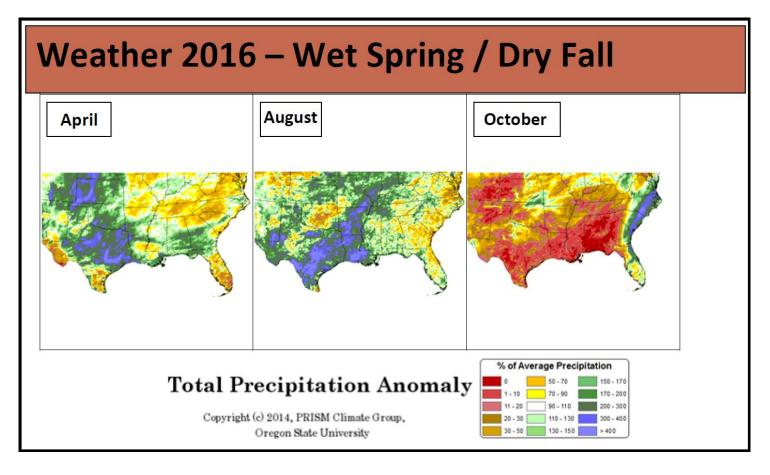


Southern Area 2016 Activity Report

Table of Contents

2016 Southern Area Fire Weather	3
Preparedness Summary	4
Season Review	5
Fire Summary for the Southern Area	5
Historical Southern Area	5
Summary of Fire Activity by State	6
Year End Totals by Cause	7
Fires By Class Size	8
Fire Activity Map	9
Large Fire Activity Review	10
Prescribed Fire Review	14
Resource Order Summary	15
Aircraft Resource Order Summary	16
Crew Resource Order Summary	16
Type 1 Crew/IHC Mobilization Summary	17
Equipment Resource Order Summary	18
Overhead Resource Order Summary	20
National Incident Management Org - NIMO	27
Type 1 Incident Management Teams	27
Type 2 Incident Management Teams	28
Type 3 Incident Management Teams	29
Buying Teams	30
2016 Compact Dispatches	31

2016 Southern Area Fire Weather / Preparedness Summary



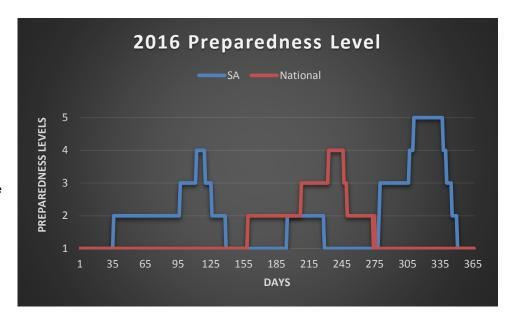
Notable Weather Events

- February 22-24 Southeast Tornadoes: 61 confirmed tornadoes touchdown across 10 States.
- March 8-12 Texas and Louisiana Flooding: Rainfall amounts of over 20 inches were recorded in a few locations. Many locations have experienced extreme flash flooding, particularly across East Texas and North Louisiana.
- March 23-24 & April 10-12 North and Central Texas Hail Storm: Isolated supercells moved across North Texas.
- April 17-18 Houston Flooding: 10-20 inches of rain on north and west side of the Houston metro area; over 10 inches of rain was also reported west of the Austin metro in Fayette county.
- April 26- May 2 South and Southeast Tornadoes: 66 confirmed tornadoes touchdown across 10 states.
- August 12-15 Louisiana Flooding: Deep tropical moisture and low pressure system near the
 earth's surface contributed to more than 2 feet of historic flooding for Louisiana and parts of
 Southwest Mississippi.
- October 7-9 Hurricane Matthew: The first category 5 hurricane in the Atlantic since Felix in 2007.
- **Fall 2016 Southern Wildfires:** Significant long term drought conditions and seasonal leaf drop contributed to more than 100,000 acres of combined state and federal lands burned.

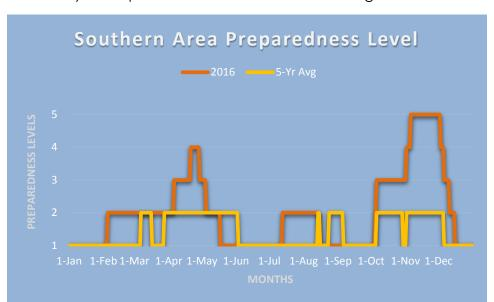
Preparedness Level Review

2016 did not follow the typical track for Southern Area's preparedness levels (PL). The first level change occurred in early February, about a month ahead of the average. This led to an increase in April up to PL 4 that dropped back to PL 1 about two weeks before the average of Jun 1st.

On July 13th, the Southern Area's PL was increased to PL 2, again a month earlier than usual.



October 5th started the fall uptick in PL. The level continued to rise going to PL 3 the following day, PL 4 on Nov. 2nd, and PL 5 on Nov. 6th. The PL remained at PL 5 for 27 days before quickly dropping back to PL 1 before year end. During this period, the region saw a surge in initial attack and large fire activity. The operational demands led to utilizing resources from other parts of the nation,



though many seasonal resources were unavailable.

National Preparedness level markers are included on the display above to illustrate how the Southern Area fire activity occurred on the shoulders of the western fire season workload and resource demands.

Season Review

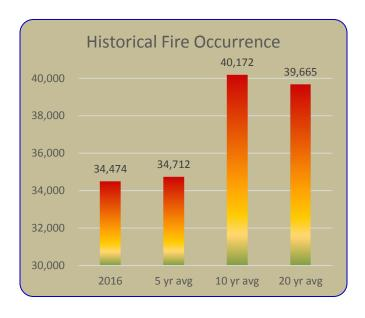
Fire Summary for the Southern Area

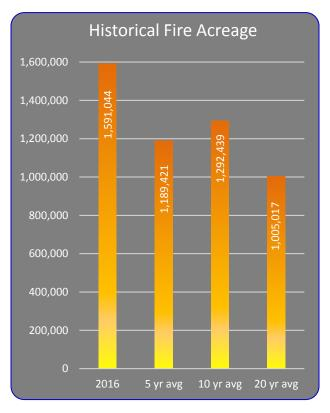
Southern Area had a slightly below average year for fire occurrence, but higher total acres burned during 2016. As of December 31, there were 34,474 fires reported, burning a combined total acres of 1,591,044. This data came from the Fire and Aviation Management Web Applications Program.

	BIA	BLM	Other	DOD	FWS	NPS	USFS	ST	Total
Fires	417	1	20,451	91	61	135	835	12,483	34,474
Acreage	91,810	1	552,946	32,287	1,556	49,334	129,220	733,890	1,591,044

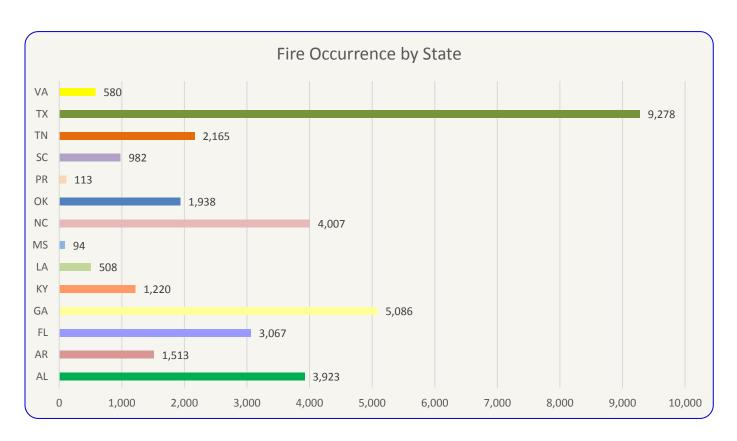
Historical Southern Area

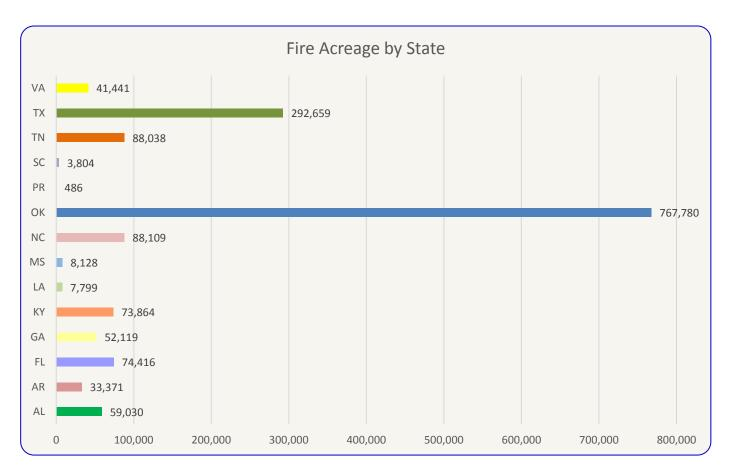
Comparison figures are available for the five, ten, and twenty years prior to 2016. For the five year average, note that 2011 was a banner year, with over 50,000 fires and 3.9 million acres burned. Neither number of fires nor acreage for 2016 was particularly low in comparison to previous years.





Summary of Fire Activity by State





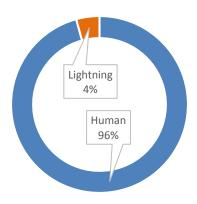
Year End Totals by Cause

Fire statistics for this report were pulled from the National Fire and Aviation Management Web Applications (FAMWEB), so units not fully reporting through this application may be underrepresented. These numbers do not precisely match the dataset used for other 2016 analysis, but is the only one with a fairly complete cause coding and should be representative in proportion.

Fire Cause by Agency

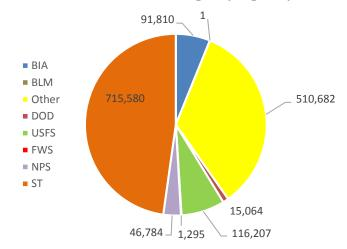
	Hun	nan	Light	ning	Total	
	Fires	Acres	Fires	Acres	Fires	Acres
BIA	415	91,810	2	0	417	91,810
BLM	1	1	0	0	1	1
Other	20,032	510,682	419	42,264	20,451	552,946
DOD	87	15,064	4	17,223	91	32,287
USFS	752	116,207	83	13,013	835	129,220
FWS	57	1,295	4	261	61	1,556
NPS	111	46,784	24	2,550	135	49,334
ST	11,556	715,580	927	18,310	12,483	733,890
Total	33,011	1,497,423	1,463	93,621	34,474	1,591,044

Fire Causes in the Region

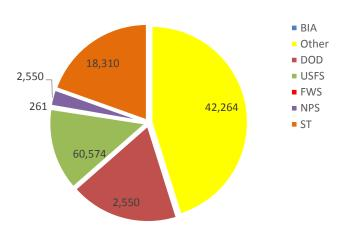


While the percentage of fires caused by human activity varied for each agency, the percentages were 96% or higher for each.

Human Caused Fire Acreage by Agency



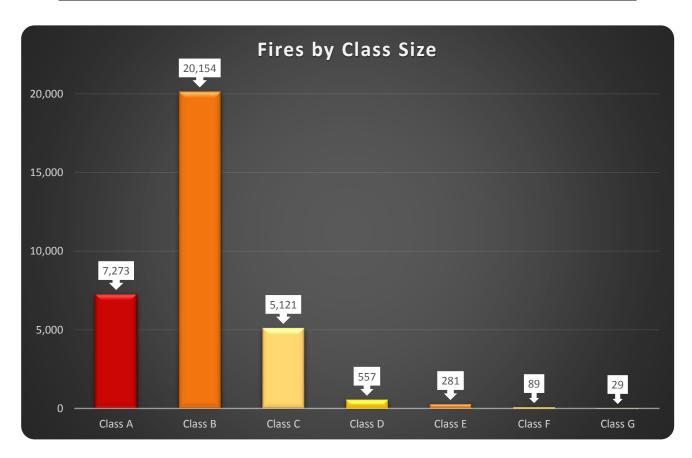
Lightning Caused Fire Acreage by Agency



Fires By Class Size

Fire statistics for this table and graph were pulled from the Wildland Fire Decision Support System (WFDSS).

	Fires By Class Size										
Agency	Α	A B C D E F G T									
BIA	98	254	193	43	37	24	6	655			
DOD	0	0	0	0	2	3	1	6			
FWS	82	45	15	6	7	9	2	166			
NPS	80	70	38	12	23	1	3	227			
USFS	203	413	169	50	27	14	7	883			
ST	6,810	19,372	4,706	446	185	38	10	31,567			
Total	7,273	20,154	5,121	557	281	89	29	33,504			

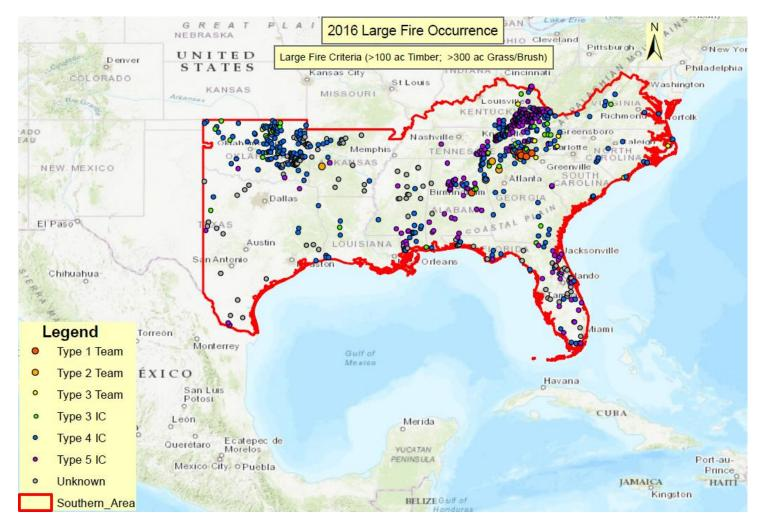


Fire Class Sizes:

A: Less than or equal to 0.25 acres

B: 0.26 to <10 acres C: 10 to <100 acres D: 100 to <300 acres E: 300 to < 1,000 acres F: 1,000 to <5,000 acres G: 5,000+ acres

Fire Activity Map



Large Fire Activity Review

Per the National Mobilization Guide, a large fire is a wildland fire managed for complete perimeter control (Full Suppression) that is 100 acres or larger in timber fuel types and 300 acres or larger in grass or brush fuel types. There are other incidents that require ICS-209s, but the chart below includes only fires that were the 1,000+ acres, and are sorted by start date of the incident due to the significant amount of ICS-209 submissions for the year.

Incident Number	Name	Start Date	Cause	Fire Size
OK-OKS-160002A	Turkey Hill	Jan 30, 2016	U	1,183
TX-TXS-001004	River	Jan 30, 2016	U	1,750
OK-ECU-160021	West Cavanal Fire	Feb 01, 2016	Н	2,560
OK-ECU-160803A	2 Mile Road Fire	Feb 08, 2016	Н	1,050
FL-FNF-000823	Wood Lake	Feb 09, 2016	Н	1,349
FL-FNF-000823	Wood Lake	Feb 09, 2016	Н	1,349
AR-OZF-000112	Big Point	Feb 09, 2016	Н	4,122
TX-TXS-001504	Carol Ranch	Feb 10, 2016	Н	2,125
TX-TXS-001006	Fm998	Feb 10, 2016	Н	3,987
FL-EAQ-160001	Thunderbolt	Feb 11, 2016	Н	1,380
MS-GBR-160002	Grand Bature	Feb 12, 2016	Н	4,248
OK-SEU-160088	Coyote Fire	Feb 13, 2016	Н	1,100
TX-TXS-001008	Estate	Feb 13, 2016	Н	1,200
TX-TXF-000018	Watts	Feb 14, 2016	U	1,156
AR-OUF-000147	5 Mile	Feb 16, 2016	Н	1,162
OK-TLA-016005	Gene Allen Corral	Feb 16, 2016	Н	1,641
OK-ECU-160086	Gene Allen Corral Fire	Feb 16, 2016	Н	1,641
OK-OMA-016030	Tree Farm	Feb 16, 2016	Н	1,126
OK-ECU-160094	Quinton Fire	Feb 17, 2016	Н	1,070
OK-OSA-000163	Bear	Feb 17, 2016	U	6,131
OK-ECU-160102	Green Cabin Fire	Feb 18, 2016	Н	5,000
OK-OKS-160007A	Sand Creek	Feb 18, 2016	Н	5,238
OK-OKS-160008A	Pharoah	Feb 18, 2016	U	21,840
OK-TLA-016006	Shoe Mountain	Feb 18, 2016	Н	4,000
OK-ECU-160100	Shoe Mountain Fire	Feb 18, 2016	Н	4,000
OK-OKS-160009A	Nuyaka	Feb 18, 2016	U	3,300
OK-OKS-000174	Pawnee Cove	Feb 18, 2016	U	3,500
OK-OKS-000175	Buffalo	Feb 18, 2016	U	18,000
OK-OSA-016025	Primary	Feb 18, 2016	Н	2,079
OK-OSA-016030	Bass	Feb 18, 2016	Н	3,740
FL-FLS-2016120077	Brumley Flad	Feb 19, 2016	Н	3,741
OK-ECU-160103	Round Prairie Road Fire	Feb 19, 2016	Н	1,520

Incident Number	Name	Start Date	Cause	Fire Size
OK-ECU-160104	Dog House Fire	Feb 19, 2016	Н	5,218
OK-ECU-160105	Mason Fire	Feb 19, 2016	Н	1,500
FL-FLS-2016070094	03-16 Cecil WF	Feb 21, 2016	Н	1,043
TX-TXS-001012	Henard	Feb 26, 2016	Н	1,000
AR-OZF-000215	Pipeline	Feb 28, 2016	Н	3,285
OK-ECU-160119	Blue Duck Fire	Mar 05, 2016	Н	1,005
OK-OKS-160017	Katie	Mar 06, 2016	Н	1,630
OK-OKS-160016	Double Header	Mar 06, 2016	Н	1,279
OK-OSA-016051	Mustang	Mar 06, 2016	Н	11,257
FL-EAQ-000001	Hornet Complex	Mar 08, 2016	Н	7,500
OK-OSA-016058	Maker	Mar 14,2016	Н	1,090
OK-OSA-016059	Hall Horn	Mar 16, 2016	Н	2,456
OK-OSA-016062	Chief	Mar 17, 2016	Н	2,933
NC-NCF-160079	Millis Swamp	Mar 18, 2016	Н	1,327
OK-OSA-016068	Walker	Mar 19, 2016	Н	2,200
OK-OSA-016066	Bug Creek	Mar 19, 2016	Н	2,870
OK-OSA-016067	Bar-Dew Lake	Mar 19, 2016	Н	12,468
OK-OKS-000313	Anderson Creek Fire	Mar 22, 2016	U	367,740
TX-TXS-001019	140	Mar 23, 2016	Н	15,174
OK-OSA-016072	Bender	Mar 23, 2016	Н	2,293
TX-TXS-001021	Crutch Complex	Mar 24, 2016	U	44,696
OK-OSA-016073	Dogga Creek	Mar 25, 2016	Н	1,283
OK-OSA-016085	Mission	Apr 01, 2016	U	2,573
OK-OMA-016065	Freedom Hills	Apr 03, 2016	Н	1,000
OK-OKS-160026	Kephart	Apr 03, 2016	Н	1,397
TN-CNF-000168	Halls Top	Apr 04, 2016	Н	2,436
OK-OSA-016090	Top Hat	Apr 04, 2016	Н	1,544
OK-OKS-000357	Amorita	Apr 04, 2016	U	2,400
OK-OKS-000364	350 Complex	Apr 05, 2016	U	57,167
FL-EVP-016045	Long Pine Key WF	Apr 10, 2016	Н	3,780
FL-EAQ-000003	Blackout	Apr 10, 2016	Н	1,038
TN-CNF-000178	State Line	Apr 16, 2016	U	1,068
VA-SHP-160006	Rocky Mtn Fire 2016	Apr 17, 2016	U	10,326
NC-NCS-160150	Whipping Creek Road	Apr 18, 2016	Н	15,453
TN-CNF-000183	Railroad Grade 2016	Apr 18, 2016	U	1,727
NC-NCS-16010017	Clemmons Road	Apr 19, 2016	Н	1,578
NC-NCF-160175	Silver Mine	Apr 21, 2016	Н	5,700
FL-BCP-016028	Birdon	May 06, 2016	U	9,226

Incident Number	Name	Start Date	Cause	Fire Size
FL-FLS-050110	Tide Swamp	May 29, 2016	L	1,032
FL-FNF-001004	Rock Pond	Jun 22, 2016	Н	1,290
LA-SBR-000001	Cottonmouth	Jun 26, 2016	L	6,385
FL-FLS-120360	Twin	Jun 27, 2016	Н	1,033
FL-EAQ-000004	Jupiter	Jun 28, 2016	L	1,200
FL-LWR-2016023	Midnight	Jul 06, 2016	L	5,420
TX-TXS-001029	Chisum Ranch	Jul 12, 2016	Н	10,789
TX-TXS-005012	4 Silo	Jul 13, 2016	U	1,200
TX-TXS-001031	Big Light	Jul 13, 2016	L	2,797
FL-FPR-201603	Panther	Jul 15, 2016	L	1,500
TX-MCR-000002	WF Unit 3 2016	Jul 31, 2016	L	4,000
LA-SBR-00004	Anole	Aug 01, 2016	L	3,566
TX-TXS-001520	Gallum Ranch Road	Aug 07, 2016	Н	1,458
TX-TXS-001036	Cronton	Aug 08, 2016	L	2,106
TX-TXS-002011	Horse Creek Ranch	Aug 09, 2016	Н	6,623
TX-TXS-003025	Brady Mountain	Aug 14, 2016	L	1,357
OK-OKS-160027	Honey Creek	Aug 16, 2016	Н	3,360
TX-TXS-001526	Pridy	Sep 12, 2016	Н	1,031
TX-TXS-002015	Case	Sep 19, 2016	L	1,681
GA-GAS-010217	Fox Mountain Fire	Oct 04, 2016	Н	2,083
KY-KYS-16-3023	Little Shepherd Trail	Oct 26, 2016	Н	1,500
GA-CHF-160052	Rough Ridge	Oct 27, 2016	L	27,870
KY-KYS-16-3025	Caney Hwy 2	Oct 29, 2016	Н	1,376
NC-NCF-160247	Boteler	Oct 31, 2016	L	9,036
KY-KYS-003031	Nolansburg	Nov 01, 2016	Н	7,400
NC-NCF-160275	Knob	Nov 02, 2016	Н	1,130
KY-KYS-003035	Eagles Nest	Nov 02, 2016	Н	2,200
KY-KYS-003033	Number One Hill	Nov 02, 2016	Н	1,200
NC-NCF-160280	Tellico	Nov 03, 2016	Н	13,874
TN-TNS-ED0033	SR116	Nov 03, 2016	Н	1,400
VA-VAF-000255	Raven Rock	Nov 03, 2016	Н	2,402
KY-KYS-016133	Fall 2016 Southeast Fire Mob	Nov 03, 2016	U	10,475
KY-KYS-163044	Cloverlick Fire	Nov 04, 2016	Н	2,765
NC-NCS-160031	Party Rock	Nov 05, 2016	U	7,142
AL-ALS-2016110445	Cyclops	Nov 06, 2016	Н	1,308
NC-NCF-160299	Ferebee Memorial	Nov 06, 2016	Н	3,175
NC-NCF-160293	Avey Branch	Nov 06, 2016	U	1,200
NC-NCF-160295	Maple Springs	Nov 06, 2016	Н	7,788

Incident Number	Name	Start Date	Cause	Fire Size
KY-KYS-000016	Kentucky Ridge	Nov 07, 2016	Н	1,600
KY-KYS-00016-	Jetts Creek Fire	Nov 07, 2016	Н	3,500
NC-NCS-160043	Chestnut Knob	Nov 08, 2016	U	6,435
AL-ALS-201611094	Lookout Mountain	Nov 09, 2016	Н	2,000
SC-SCS-N110916-2	Pinnacle Mountain	Nov 09, 2016	Н	10,623
TN-TNS-1000316	Stinking Creek	Nov 09, 2016	Н	10,586
GA-CHF-160079	Rock Mountain	Nov 10, 2016	Н	24,725
KY-KYS-16-3056	Gatliff	Nov 10, 2016	Н	1,800
KY-KYS-16-3058	Abner Br	Nov 10, 2016	Н	1,113
GA-GAS-100917	Tatum Gulf	Nov 11, 2016	U	2,336
TN-TNS-000044	Neddy Mountain Road	Nov 11, 2016	Н	1,076
TN-TNS-100043	White Oak Circle	Nov 11, 2016	Н	1,888
AL-ALF-160627	Half Way	Nov 13, 2016	Н	1,066
TN-TNS-000304	Bench Bluff	Nov 15, 2016	Н	2,018
AR-ARS-0264D6	Cecil	Nov 17, 2016	U	1,001
TN-TNS-100048	East Miller Cove	Nov 17, 2016	U	1,492
OK-OKS-160031	Rosston	Nov 18, 2016	Н	3,213
GA-GAS-040117	Bells Road	Nov 19, 2016	U	1,546
VA-VAF-160311	Mount Pleasant	Nov 20, 2016	Н	11,229
NC-NCS-160054	Clear Creek	Nov 21, 2016	U	3,163
NC-NCS-160059	Horton	Nov 21, 2016	U	1,450
VA-VAS-16CR1121-1	Eades Hollow	Nov 21, 2016	Н	1,614
TN-GSP-016062	Chimney Tops 2	Nov 23, 2016	Н	17,140
NC-NCF-160378	Camp Branch	Nov 23, 2016	Н	3,804
KY-KYS-16-3096	Bolts Br.	Nov 24, 2016	Н	1,000
OK-OKS-160032	Clearlake 149/22	Nov 27, 2016	Н	2,500
AL-ALF-160631	Lake Chinnabee	Nov 28, 2016	Н	2,152
TX-TXS-001043	Green Baca	Dec 16, 2016	Н	2,000
TX-TXS-001041	Carson 1059	Dec 16, 2016	Н	4,000
OK-OKS-160035	Optima	Dec 16, 2016	Н	4,769
TX-TXS-001046	136-2	Dec 30, 2016	U	2,500
TX-TXS-001045	136-3	Dec 30, 2016	U	2,500

Prescribed Fire Review

The following statistics display prescribed fires and acres burned by units as reported on the Daily Situation Report within the FAMWEB Program. These numbers are a conservative estimate of treatment and prevention efforts in Southern Area.

Prescribed Acres Completed by Agency

	USDA		DOI		DOD	S	T & Local		
Agency	USFS	BIA	FWS	NPS	DOD	ST	C&L	PRI	Total
Rx fires	1,016	26	197	76	668	65,706	1	9,994	77,684
Acres	907,702	4,876	162,624	53,935	243,654	1,418,321	2,882	385,100	3,179,094

States reporting showed between 6,000 and 1.5 million acres treated; Puerto Rico did not report any acreage.

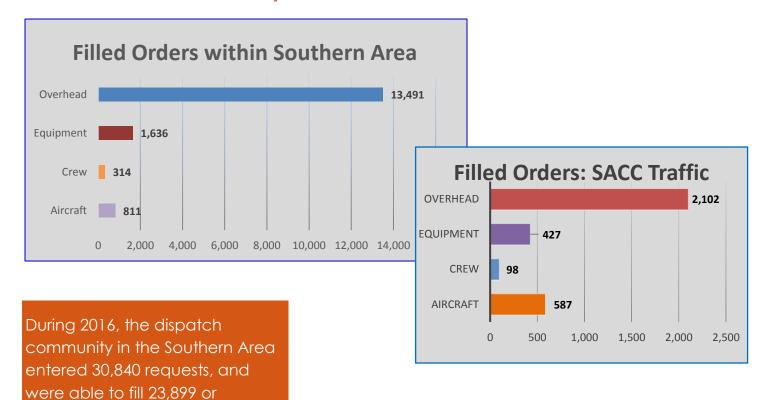
Prescribed Acres Completed by State/Area

	AL	AR	FL	GA	KY	LA
Rx Fires	159	1,270	262	64,347	18	107
Acres	114,169	283,269	284,942	1,507,792	13,245	152,477

	MS	NC	OK	SC	TN	TX	VA
Rx Fires	153	1,406	52	9,566	53	87	204
Acres	123,526	169,484	6,953	411,855	6,587	98,645	6,150

Resource Order Summary

approximately 77% of requests. There were 483 orders deleted.



The following chart tracks how many orders came through SACC against all the Southern Area dispatch centers resource order workloads (such as local & neighborhood orders).

Req Catalog Name	Aircraft	Crews	Equipment	Overhead	Supply	Total
Enter	142	101	493	3,129	880	4,745
	of 1,152	of 483	of 2,202	of 15,061	of 11,943	of 30,840
Delete	9	-	-	12	35	56
	of 21	of 17	of 52	of 88	of 305	of 483
Place	531	348	1,032	8,808	542	11,261
	of 1,098	of 470	of 1,220	of 8,416	of 3,498	of 14,702
Retrieve	28	48	70	268	120	534
	of 73	of 41	of 163	of 628	of 180	of 1,085
Fill	587	98	427	2,102	491	3,705
	of 811	of 314	of 1,636	of 13,491	of 7,647	of 23,899
Unfill	5	6	1	9	10	31
	of 34	of 25	of 67	of 556	of 4	of 686
Reassign	67	20	18	889	80	1,074
	of 301	of 165	of 424	of 5,459	of 3	of 6,352
Release	45	72	418	1,493	51	2,079
	of 809	of 259	of 1,572	of 12,595	of 701	of 15,936
Cancel	9	10	64	54	159	296
	of 85	of 109	of 329	of 809	of 785	of 2,117
Cancel UTF	13	2	-	44	7	66
	of 61	of 33	of 83	of 251	of 159	of 587
UTF	73	37	83	874	13	1,080
	of 46	of 17	of 177	of 1,222	of 7	of 1,469

Aircraft Resource Order Summary

	Request Catalog Item Name Enter Delete Place Retrieve Fill Unfill Reassign Release Cancel Cancel UTF													
Req Category Name	Req Catalog Item Name	Enter	Delete	Place	Retrieve	Fill	Unfill	Reassign	Release	Cancel	Cancel UTF	UTF		
Airtanker	Airtanker, Any Type	0	0	7	0	0	0	0	0	0	0	1		
	Airtanker, Type 1	1 <i>7</i>	1	35	0	7	2	9	2	2	4	9		
	Airtanker, Type 1 or 2	8	0	50	1	6	0	4	0	0	4	5		
	Airtanker, Type 2	0	0	0	0	1	0	0	0	0	0	0		
	Airtanker, Type 3 (Multi-Engine)	10	0	19	0	12	0	10	0	0	0	0		
	Airtanker, Type 3 (Single Engine)	0	0	19	0	0	0	0	0	0	0	0		
	Airtanker, Type 3 or 4	0	0	5	0	0	0	0	0	0	0	0		
	Airtanker, VLAT	1	0	2	0	0	0	0	1	0	0	0		
	Airtanker	36	1	137	1	26	2	23	3	2	8	15		
Fixed Wing	Fixed Wing, Aerial Supervision Module	7	0	27	1	18	1	5	0	1	1	3		
	Fixed Wing, Air Tactical	6	0	65	3	8	0	6	0	0	0	5		
	Fixed Wind, Infrared	2	0	30	5	1	0	1	1	0	0	4		
	Fixed Wing, Leadplane	8	0	14	0	13	1	6	1	0	1	0		
	Fixed Wing, Passenger	1	0	1	0	1	0	0	1	0	0	0		
	Fixed Wing, Reconnaissance	0	0	3	0	0	0	0	0	0	0	0		
	Fixed Wing	24	0	140	9	41	2	18	3	1	2	12		
Frequency	Air to Air AM	0	0	43	1	5	0	0	0	0	0	0		
	Air to Ground FM	1	0	27	0	0	0	0	1	0	0	0		
	Tactical	0	0	2	0	0	0	0	0	0	0	0		
	Frequency	1	0	72	1	5	0	0	1	0	0	0		
Helicopter	Helicopter, Type 1 Limited	1 <i>7</i>	3	46	4	13	0	8	3	1	0	2		
	Helicopter, Type 1 Standard	2	1	0	0	0	0	0	0	1	0	0		
	Helicopter, Type 2 Limited	0	0	5	1	0	0	0	0	0	0	0		
	Helicopter, Type 2 Standard	6	0	23	3	6	0	6	0	0	0	0		
	Helicopter, Type 3 Standard	17	0	105	7	19	1	12	2	3	2	2		
	Helicopter	42	4	179	15	38	1	26	5	5	2	4		
Service - Aviation	Service - Air Ambulance, Type 1 (Fixed Wing)	2	2	0	0	0	0	0	0	0	0	0		
	Service - Infrared Flight	37	2	3	2	375	0	0	33	1	1	40		
	Service - Temporary Flight Restriction	0	0	0	0	102	0	0	0	0	0	2		
	Service - Aviation	39	4	3	2	477	0	0	33	1	1	42		
	Summary	142	9	531	28	587	5	67	45	9	13	73		

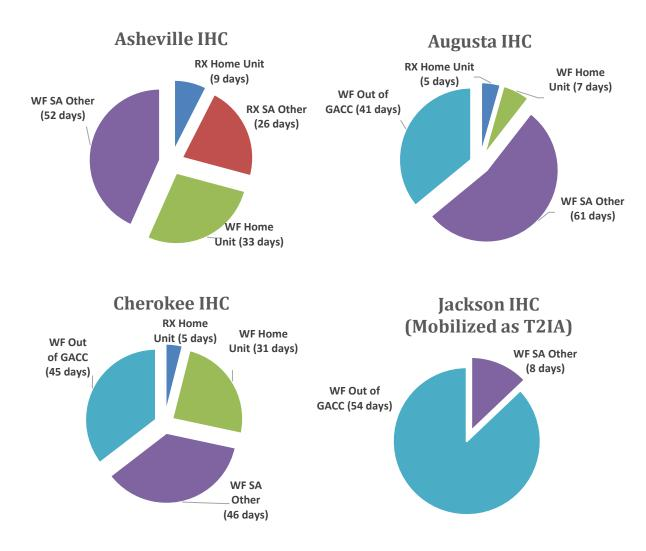
Crew Resource Order Summary

									R	Request Cate	alog Name	: Crew
Req Category Name	Req Catalog Item Name	Enter	Delete	Place	Retrieve	Fill	Unfill	Reassign	Release	Cancel*	Cancel UTF	UTF*
	Crew, Type 1	12	0	58	3	12	0	5	7	1	1	12
Fire	Crew, Type 1 or 2 Any	0	0	5	0	0	0	0	0	0	0	0
	Crew, Type 1 or 2 IA	5	0	23	2	4	0	0	5	0	0	3
	Crew, Type 2	19	0	29	10	17	0	1	18	1	0	4
	Crew, Type 2 Any	18	0	42	12	15	1	6	10	1	1	3
	Crew, Type 2 IA	47	0	166	20	50	5	8	32	7	0	14
	Fire	101	0	323	47	98	6	20	72	10	2	36
Non-Fire	Crew, Camp	0	25	1	0	0	0	0	0	0	1	1
	Non-Fire	0	0	25	1	0	0	0	0	0	0	1
Summary		101	0	348	48	98	6	20	72	10	2	37

Southern Area Type 1 Crew/IHC Mobilization Summary

Source: COGNOS/ROSS Reports

Days Assigned to Incidents 2016: This total reflects all ROSS prescribed (RX) fire, wildfire, and all-hazards assignments; preposition and large fire support orders are included in the wildfire count.



Crew assignments out of GACC included time in Idaho, Montana, Nevada, California, Washington and Wyoming. Season dates vary by crew: all Asheville assignments between February and May, Cherokee assignments from February to September, and Augusta assignments from January to September.

Jackson IHC was mobilized only as a Type 2 IA to build crew cohesion. Their assignments dated June to August.

Equipment Resource Order Summary

Request Catalog Name : Equipm												uipment
Req Category Name	Req Catalog Item Name	Enter	Delete	Place	Retrieve	=	Unfill	Reassign	Release	Cancel	Cancel UTF	UTF
*Category Not	! Equipment Not in	2	0	4	1	0	0	0	0	2	0	0
Listed *Cated	Catalog (SEE DOC) gory Not Listed	2	0	4	1	0	0	0	0	2	0	0
*Service,	!Service, Equipment, Not	0	0	1	0	0	0	0	0	0	0	1
Category Not Listed	in Catalog (SEE DOC)	U	U	ı	U	U	U	U	U	U	U	'
	Category Not Listed	0	0	1	0	0	0	0	0	0	0	1
Dozer	Dozer, Type 2	0	0	10	0	0	0	0	0	0	0	0
	Dozer, Type 3	0	0	100	6	0	0	0	0	0	0	13
	Dozer, Type Any	0	0	8	1 -	0	0	0	0	0	0	0
Fundan	Dozer	0	0	118	7	0	0	0	0	0	0	13
Engine	Engine, Type 1	6	0	17	0	16	0		0		0	0
	Engine, Type 3, 4, 5, or 6	15 0	0	162 12	13	3	0	10	0	0	0	24
	Engine, Type 4 Engine, Type 5	-				-				-		
	· , .	0	0	4	1	0	0	0	0	0	0	0
	Engine, Type 6 Engine, Type 7	17 0	0	575 3	36 0	16 0	0	0	16	0	0	27 0
	Engine, Type Any	0	0	4	0	0	0	0	0	0	0	0
	Engine, Type Arry Engine	38	0	777	50	35	0	14	16	1	0	51
Engine, Strike Team		0	0	0	0	0	0	0	0	0	0	1
Liigilie, Silike leuli	0	0	0	0	0	0	0	0	0	0	1	
Engine,	Food Service, Food Service, Mobile			0	0	0	0	0	0	0	0	2
Food Service, Mobile	0	0	1	0	0	0	0	0	0	0	1	
	ervice, Mobile	0	0	1	0	0	0	0	0	0	0	1
Gray Water Truck	Gray Water Truck, Type 2	0	0	1	0	0	0	0	0	0	0	0
	Water Truck	0	0	1	0	0	0	0	0	0	0	0
Miscellaneous	Excavator, Type 2	0	0	2	1	0	0	0	0	0	0	0
	Excavator, Type 3	0	0	2	0	0	0	0	0	0	0	1
	Excavator, Type Any	0	0	1	0	0	0	0	0	0	0	0
	Front End Loader	0	0	2	0	0	0	0	0	0	0	0
	Generator Handwashing Station	1	0	0	0	0	0	0	0	0	0	0
	(Trailer Mounted)									·		
	Lighting System, Other	1	0	0	0	1	0	0	1	0	0	0
	Retardant Plant, Portable	1	0	1	0	0	0	0	1	0	0	0
	Road Grader, Type 2	0	0	3	0	0	0	0	0	0	0	2
	Truck, Dump	0	0	1	0	0	0	0	0	0	0	0
	Truck, Service	0	0		0	0	0	0	0	0	0	0
AAin	cellaneous	4	0	15	1	1	0	0	3	1	0	3
Potable Water	Potable Water Truck,	0	0	15	0	0	0	0	0	0	0	0
Truck	Type 3	J	J	'	J	J	J	J	J	0	J	0
	le Water Truck	0	0	1	0	0	0	0	0	0	0	0
Tender, Water (Support)	Tender, Water (Support), Type 3	0	0	8	0	0	0	0	0	0	0	0
	Tender, Water (Support), Type 3	0	0	6	0	0	0	0	0	0	0	1
Ţ,	Tender, Water (Support), Type Any	0	0	8	1	0	0	0	0	0	0	2
	Water (Support)	0	0	22	1	0	0	0	0	0	0	3
Tender, Water (Tactical)	Tender, Water (Tactical), Type 1 Tender, Water	3	0	15	3	2	0	0	0	0	0	3
Tender	(Tactical), Type 2 Water (Tactical)	3	0	17	3	3	0	1	0	0	0	3
Terruel,	Traffic (racilical)	J	•	17	J	J	U		U	U	U	J

Request Catalog Name : Equipment Continued

Request Catalog Name : Equipment Continue									iiiiiioca			
Req Category Name	Req Catalog Item Name	Enter	Delete	Place	Retrieve	≅	Unfill	Reassign	Release	Cancel	Cancel UTF	UTF
Tractor Plow	Tractor Plow, Type 2	0	0	1	0	0	0	0	0	0	0	0
	Tractor Plow, Type 3	0	0	4	1	0	0	0	0	0	0	0
	Tractor Plow, Type 4	0	0	3	0	0	0	0	0	0	0	0
	Tractor Plow, Type Any	0	0	6	0	0	0	0	0	0	0	2
Tractor Plow		0	0	14	1	0	0	0	0	0	0	2
Trailer Trailer		2	0	2	0	2	0	0	2	0	0	0
	Trailer - Command	2	0	6	0	1	0	0	3	0	0	2
	Trailer - Communications	0	0	0	0	1	0	0	1	0	0	0
	Trailer - Finance	1	0	3	0	0	0	0	1	0	0	1
Trailer - GIS		2	0	2	0	1	0	1	1	0	0	0
	Trailer - Helicopter Operations Support	0	0	7	2	0	0	0	0	0	0	0
	Trailer - Logistics	0	0	2	0	1	0	0	1	0	0	0
	Trailer - Mobile Office	1	0	0	0	2	0	1	2	0	0	0
	Trailer - Operations	0	0	0	0	1	0	0	1	0	0	0
	Trailer - Planning	1	0	3	0	0	0	0	1	0	0	0
	Trailer	9	0	25	2	9	0	2	13	0	0	3
Transportation	Transportation - Vehicle, Automobile	25	0	0	0	25	0	0	24	0	0	0
	Transportation, Lowboy	12	0	11	4	7	0	0	10	0	0	0
	Transportation, Lowboy, Type 1	0	0	0	0	0	0	0	11	0	0	0
	Transportation, Pickup	379	0	17	0	333	1	1	327	56	0	1
	Transportation, Tractor	0	0	1	0	0	0	0	0	0	0	0
	Transportation, Tractor/Trailer	0	0	2	0	0	0	0	0	0	0	0
	Transportation, Vehicle, Sport Utility (SUV)	21	0	3	0	14	0	0	14	4	0	0
	Transportation, Vehicle, Utility Terrain (UTV)		0	2	0	0	0	0	0	0	0	0
Trai	Transportation		0	36	4	379	1	1	386	60	0	1
Summary		493	0	1,032	70	427	1	18	418	64	0	83



GA-CHF Rough Ridge Fire 2016

Overhead Resource Order Summary

The overhead summary includes all positions that were ordered within the geographic area as well as resource orders filled with SA resources that traveled to incidents outside of the Southern Area. Data was pulled from ROSS/Cognos reports.

Do se	Paguark Calais a Han						Reque	est Catalog				ntinued
Req Category Name	Request Catalog Item Name	Enter	Delete	Place	Retrieve	⊒	Unfill	Reassign	Release	Cancel	Cancel UTF	SI
Positions	ADMINISTRATIVE PAYMENT TEAM MEMBER	0	0	3	0	0	0	0	0	0	0	0
	ADVANCED EMERGENCY MEDICAL TECHNICAN	0	0	3	0	0	0	0	0	0	0	0
	ADVANCED EMERGENCY MEDICAL TECHNICIAN, FIRELINE	0	0	3	0	0	0	0	0	0	0	1
	AGENCY ADMINISTRATOR	10	0	30	1	0	0	0	6	0	2	0
	AGENCY REPRESENTATIVE	1	0	7	0	0	0	0	1	0	0	0
	AIR OPERATIONS BRANCH DIRECTOR	13	0	31	2	6	0	3	3	0	0	4
	AIR QUALITY SPECIALIST	0	0	3	0	0	0	0	0	0	0	1
	AIR SUPPORT GROUP SUPERVISOR	18	0	29	1	5	0	3	5	0	1	2
	AIR TACTICAL GROUP SUPERVISOR	36	0	100	8	18	1	15	6	4	0	4
	AIRCRAFT BASE RADIO OPERATOR	1	0	41	3	0	0	0	1	0	0	10
	AIRCRAFT DISPATCHER	10	0	77	3	1	0	1	9	0	0	41
	AIRCRAFT TIME KEEPER	0	0	0	0	0	0	0	0	0	0	1
	AIRTANKER BASE MANAGER	2	0	37	2	1	0	1	1	0	0	9
	ALL-HAZARDS HELICOPTER CREWMWNBER	1	0	0	0	1	0	1	0	0	0	0
	ARCHEOLOGIST	0	0	19	2	0	0	0	0	0	0	23
	ASSISTANT CACHE MANAGER	0	0	2	0	0	0	0	0	0	0	1
	ASSISTANT HOTSHOT SUPERINTENDENT	1	0	2	0	0	0	0	1	0	0	0
	AVIATION INSPECTOR	3	0	3	0	0	0	0	3	0	0	0
	BAER - FORESTER	0	0	1	0	0	0	0	0	0	0	0
	BAER - HYDROLOGIST	0	0	1	0	0	0	0	0	0	0	0
	BAER - TEAM LEADER	0	0	3	0	0	0	0	0	0	0	0
	BASE CAMP MANAGER	3	0	55	4	2	0	1	4	0	1	3
	BIOLOGICAL SCIENCE TECHNICIAN	0	0	2	0	0	0	0	0	0	0	0
	BIOLOGIST	0	0	11	1	0	0	0	0	0	0	0
	BOAT OPERATOR LESS THAN 25' LENGTH	0	0	4	1	0	0	0	0	0	0	4
	BURNED AREA RESPONSE SPECIALIST	0	0	7	0	0	0	0	0	0	0	0
	BUYING TEAM LEADER	6	0	8	0	0	0	0	2	0	0	0
	BUYING TEAM MEMBER	29	0	48	1	0	0	0	16	1	1	1
	CACHE DEMOBILIZATON SPECIALIST	0	0	1	0	0	0	0	0	0	0	0
	CACHE SUPERVISORY SUPPLY CLERK	0	0	1	0	0	0	0	0	0	0	0

							кече		og Name:		-	111111000
Req Category Name	Request Catalog Item Name	Enter	Delete	Place	Retrieve	₽	Unfill	Reassign	Release	Cancel	Cancel UTF	UTF
	CAMP CREW BOSS	0	0	1	0	0	0	0	0	0	0	0
	COMMUNICATIONS COORDINATOR	3	0	3	0	0	0	0	3	0	0	0
	COMMUNICATIONS UNIT LEADER	15	0	22	0	5	0	3	3	0	1	1
	COMPENSATION FOR NJURY SPECIALIST	3	0	2	0	1	0	1	0	0	0	3
	COMPENSATION/CLAIMS UNIT LEADER	7	0	20	0	2	0	1	1	0	0	7
	COMPUTER TECHNICAL SPECIALIST	4	0	8	0	2	0	1	1	0	0	1
	CONTRACTING OFFICER	2	0	9	0	0	0	0	1	0	0	3
	CONTRACTING OFFICERS FECHNICAL REPRESENTATIVE	0	0	1	0	0	0	0	0	0	0	1
	COST UNIT LEADER	13	0	27	3	3	0	2	3	1	0	3
	CREW BOSS	161	0	174	3	147	0	51	91	0	1	2
	CREW REPRESENTATIVE	4	0	9	0	4	0	0	3	0	0	11
	DECK COORDINATOR	1	0	2	0	0	0	0	1	0	0	5
	DEMOBILIZATION UNIT LEADER	7	0	23	1	1	0	0	1	0	0	3
	DISPLAY PROCESSOR	0	0	1	0	0	0	0	0	0	0	7
	DIVISION/GROUP SUPERVISOR	119	1	247	5	58	0	37	27	4	3	6
	DOCUMENTATION UNIT LEADER	1	0	13	0	1	0	0	1	0	0	4
	DOZER OPERATOR	0	0	17	0	0	0	0	1	0	0	0
	DOZER OPERATOR, INITIAL ATTACK	0	0	78	3	0	0	0	0	0	0	7
	DRIVER/OPERATOR	6	0	19	0	11	0	12	4	0	0	2
	EMERGENCY MEDICAL FECHNICIAN - BASIC	1	0	5	0	1	0	0	1	0	0	0
	EMERGENCY MEDICAL TECHNICIAN - PARAMEDIC	0	0	6	0	0	0	0	0	0	0	0
	EMERGENCY MEDICAL IECHNICIAN, FIRELINE	6	0	70	1	5	0	4	1	0	0	3
	ENGINE BOSS	51	0	409	17	46	0	21	20	0	1	13
	ENGINE OPERATOR	15	0	16	0	15	0	8	3	0	0	0
	ENGINEER	0	0	2	0	0	0	0	0	0	0	0
	EQUIPMENT INSPECTOR	0	0	4	0	0	0	0	0	0	0	5
	EQUIPMENT MANAGER	6	0	70	1	1	0	0	3	1	2	1
	EQUIPMENT TIME RECORDER	5	0	21	0	5	0	2	3	0	0	3
	EXPANDED DISPATCH COORDINATOR	3	0	21	0	0	0	0	3	0	0	2
	EXPANDED DISPATCH RECORDER	2	0	16	1	0	0	0	1	1	0	0
	FACILITIES UNIT LEADER	17	0	33	0	8	1	3	5	1	1	1
	FALLER, ADVANCED	24	0	27	2	13	0	7	7	0	1	2
	FALLER, BASIC	24	0	34	0	22	0	3	17	0	0	0
	FALLER, INTERMEDIATE	70	0	65	2	68	1	14	45	0	0	6
	FELLING BOSS (SINGLE RESOURCE)	6	0	13	0	4	0	3	1	0	0	6

Request Carlos Iren Name N	Request Catalo)verhe	ad Cor	ntinued
ADMINISTRATIVE SUPPORT FEMALESE HA PRIMARY LEADER FEMALESE HA WILDLAND SUPPORT HELD OBSERVER 0 0 1 0 0 0 0 1 0 0 0 0 0 0 0 0 0 0 0	Request Catalog Item Name	Enter	Delete	Place	Retrieve	=	Unfill	Reassign	Release	Cancel	Cancel UTF	UTF
LEADER		0	0	1	0	0	0	0	0	0	0	0
SUPPORT		14	0	15	0	0	0	0	13	0	1	0
SHANCE/ADMINISTRATION 1		1	0	1	0	0	0	0	1	0	0	0
SECTION CHIEF TYPE 3	FIELD OBSERVER	0	0	54	1	0	0	0	0	0	0	5
SECTION CHIEF, TYPE		1	0	1	0	1	0	0	1	0	0	2
SECTION CHIEF, TYPE 2		19	0	18	0	3	0	3	0	3	0	0
FIRE CACHE MANAGER 0		9	0	13	0	5	0	3	6	0	0	2
FIRE EFFECTS MONITOR 0 0 12 0 0 0 0 0 0 0 0 0 1 FIRE RIGHTER TYPE 2 623 0 840 24 607 0 159 419 0 0 13 REREIGHTER TYPE 1 396 1 686 10 370 0 156 195 0 1 9 FIRELINE EXPLOSIVE BLASTER 0 0 2 0 0 0 0 0 0 0 0 0 0 RIRING BOSS 76 2 149 5 56 0 32 25 1 0 2 FIXED OR ROTOR WING 29 0 18 0 39 2 14 7 2 0 0 FILLOT FIXED WING PARKING 0 0 28 1 0 0 0 0 0 0 0 0 5 FIENDER 0 16 2 2 0 1 1 0 1 0 1 2 FORK LIFT OPERATOR 0 0 2 0 0 0 0 0 0 0 0 0 0 5 FIENDER 1 0 0 0 0 0 0 0 0 0 0 0 0 0 0 0 0 0 0	FIRE BEHAVIOR ANALYST	18	0	33	0	4	0	2	9	0	2	2
FIRE FIGHTER TYPE 2 623 0 840 24 607 0 159 419 0 0 13 FIREFICHTER, TYPE 1 396 1 686 10 370 0 156 195 0 1 9 FIREFICHTER, TYPE 1 396 1 686 10 370 0 156 195 0 1 9 FIREFICHTER, TYPE 1 396 1 686 10 370 0 156 195 0 1 9 FIREFICH EXPLOSIVE BLASTER 0 0 2 0 0 0 0 0 0 0 0 0 0 0 0 0 0 0 0			0				0	0	0	0	0	0
FIREFIGHTER, TYPE 1 396 1 686 10 370 0 156 195 0 1 9 FIRELINE EXPLOSIVE BLASTER 0 0 2 0 0 0 0 0 0 0 0 0 0 FIRING BOSS 76 2 149 5 56 0 32 25 1 0 2 FIRED WING PARKING 29 0 18 0 39 2 14 7 2 0 0 FIXED WING PARKING 0 0 28 1 0 0 0 0 0 0 0 5 FIENDER 500D UNIT LEADER 3 0 16 2 2 0 0 1 1 0 1 0 1 2 FORK LIFT OPERATOR 0 0 2 0 0 0 0 0 0 0 0 1 GIS SPECIALIST 33 0 90 5 10 0 6 11 0 1 10 GROUND SUPPORT UNIT 18 0 44 3 5 0 3 3 3 0 2 1 EADER HEAVY EQUIPMENT BOSS, 3 10 16 2 1 0 0 0 0 0 0 0 0 FIELICOPTERS HELICOPTERS HELICOPTERS HELICOPTER 0 0 16 2 1 0 1 0 0 0 0 0 0 0 0 FIELICOPTER 0 0 0 1 0 0 0 0 0 0 0 0 0 0 0 0 0 0 0	FIRE EFFECTS MONITOR	0	0	12	0	0	0	0	0	0	0	1
Fireline Explosive Blaster 0	FIRE FIGHTER TYPE 2	623	0	840	24	607	0	159	419	0	0	13
FIRING BOSS 76 2 149 5 56 0 32 25 1 0 2 FIXED OR ROTOR WING 29 0 18 0 39 2 14 7 2 0 0 FIXED WING PARKING 0 0 28 1 0 0 0 0 0 0 5 FIXED WING PARKING 0 16 2 2 0 1 1 0 1 0 1 2 FORK LIFT OPERATOR 0 0 2 0 0 0 0 0 0 0 0 1 FIXED WINTERDER 3 0 16 2 2 0 1 1 0 1 0 1 2 FORK LIFT OPERATOR 0 0 2 0 0 0 0 0 0 0 0 1 GIS SPECIALIST 33 0 90 5 10 0 6 11 0 1 10 GROUND SUPPORT UNIT 18 0 44 3 5 0 3 3 0 2 1 FAVY FOURMENT BOSS, 2 0 196 4 2 0 0 0 2 0 0 5 SINGLE RESOURCE HELIBASE MANAGER, 1 TO 5 2 0 39 0 0 0 0 0 0 0 0 0 0 FIELICOPTER 0 0 1 0 16 2 1 0 1 0 0 0 0 13 COORDINATOR HELICOPTER 63 1 255 11 38 0 31 20 7 1 8 FIELICOPTER CREWMEMBER 83 2 255 6 49 0 42 14 7 1 4 FIELICOPTER CREWMEMBER 83 1 255 11 38 0 31 20 7 1 8 FIELICOPTER CREWMEMBER 83 0 0 0 0 0 0 0 0 0 0 0 0 0 0 0 0 0 0	FIREFIGHTER, TYPE 1	396	1	686	10	370	0	156	195	0	1	9
FIXED OR ROTOR WING 29 0 18 0 39 2 14 7 2 0 0 1 1 1 1 1 1 1 1 1 1 1 1 1 1 1 1 1	FIRELINE EXPLOSIVE BLASTER	0	0	2	0	0	0	0	0	0	0	0
PILOT RIXED WING PARKING TENDER OD UNIT LEADER OD UNIT LEADE	FIRING BOSS	76	2	149	5	56	0	32	25	1	0	2
TENDER		29	0	18	0	39	2	14	7	2	0	0
FORK LIFT OPERATOR 0 0 2 0 0 0 0 0 0 0 0 0 1 SEOSPATIAL ANALYST 7 0 8 0 0 0 0 0 0 6 0 1 0 GIS SPECIALIST 33 0 90 5 10 0 6 11 0 1 10 GIS SPECIALIST 18 0 44 3 5 0 3 3 0 2 1 EADER HEAVY EQUIPMENT BOSS, SINGLE RESOURCE 196 4 2 0 0 2 0 0 5 SINGLE RESOURCE 196 4 2 0 0 0 2 0 0 5 SINGLE RESOURCE 196 5 10 0 0 0 0 0 0 0 0 0 0 0 0 0 0 0 0 0		0	0	28	1	0	0	0	0	0	0	5
SEOSPATIAL ANALYST	FOOD UNIT LEADER	3	0	16	2	2	0	1	1	0	1	2
GIS SPECIALIST GROUND SUPPORT UNIT GROUND GR	FORK LIFT OPERATOR	0	0	2	0	0	0	0	0	0	0	1
SROUND SUPPORT UNIT 18	GEOSPATIAL ANALYST	7	0	8	0	0	0	0	6	0	1	0
LEADER HEAVY EQUIPMENT BOSS, SINGLE RESOURCE 196	GIS SPECIALIST	33	0	90	5	10	0	6	11	0	1	10
SINGLE RESOURCE HELIBASE MANAGER, 1 TO 5		18	0	44	3	5	0	3	3	0	2	1
HELIBASE MANAGER, 6 OR	· ·	2	0	196	4	2	0	0	2	0	0	5
MORE HELICOPTERS HELICOPTER	· ·	2	0	39	0	0	0	0	0	0	0	4
COORDINATOR HELICOPTER CREWMEMBER 83 2 255 6 49 0 42 14 7 1 4 HELICOPTER MANAGER, 63 1 255 11 38 0 31 20 7 1 8 SINGLE RESOURCE HOTSHOT SUPERINTENDENT 3 0 2 0 2 0 0 3 0 0 0 HUMAN RESOURCE 3 0 6 0 2 0 2 0 0 0 4 SPECIALIST INCIDENT BUSINESS 10 1 26 0 0 0 0 8 0 0 0 ADVISOR NCIDENT COMMANDER, 10 0 15 0 1 0 1 0 0 0 0		4	0	16	2	1	0	1	0	0	0	7
HELICOPTER MANAGER, 63 1 255 11 38 0 31 20 7 1 8 SINGLE RESOURCE HOTSHOT SUPERINTENDENT 3 0 2 0 2 0 0 3 0 0 0 HUMAN RESOURCE 3 0 6 0 2 0 2 0 0 0 4 SPECIALIST INCIDENT BUSINESS 10 1 26 0 0 0 0 8 0 0 ADVISOR NCIDENT COMMANDER, 10 0 15 0 1 0 1 0 0 0 0		0	0	1	0	0	0	0	0	0	0	13
SINGLE RESOURCE HOTSHOT SUPERINTENDENT 3 0 2 0 2 0 0 3 0 0 0 HUMAN RESOURCE 3 0 6 0 2 0 2 0 0 0 4 SPECIALIST INCIDENT BUSINESS 10 1 26 0 0 0 0 8 0 0 0 ADVISOR NCIDENT COMMANDER, 10 0 15 0 1 0 1 0 0 0 0	HELICOPTER CREWMEMBER	83	2	255	6	49	0	42	14	7	1	4
HUMAN RESOURCE 3 0 6 0 2 0 2 0 0 0 0 4 SPECIALIST INCIDENT BUSINESS 10 1 26 0 0 0 0 8 0 0 0 ADVISOR NCIDENT COMMANDER, 10 0 15 0 1 0 1 0 0 0 0			1		11			31			1	8
SPECIALIST INCIDENT BUSINESS 10 1 26 0 0 0 0 8 0 0 0 ADVISOR NCIDENT COMMANDER, 10 0 15 0 1 0 1 0 0 0			0	2	0				3		0	0
ADVISOR NCIDENT COMMANDER, 10 0 15 0 1 0 1 0 0 0		3	0	6	0	2	0	2	0	0	0	4
	ADVISOR	10	1	26	0	0	0	0	8	0	0	0
		10	0	15	0	1	0	1	0	0	0	0

Req	Request Catalog Item				20				an an			
Category Name	Name	Enter	Delete	Place	Retrieve	⊒	Unfill	Reassign	Release	Cancel	Cancel	UTF
	INCIDENT COMMANDER, TYPE 2	13	0	10	0	6	0	3	8	1	0	1
	INCIDENT COMMANDER, TYPE 3	43	0	102	4	31	0	22	12	0	0	6
	INCIDENT COMMANDER, TYPE 4	66	0	124	4	57	0	15	40	0	0	3
	NCIDENT COMMANDER, TYPE 5	103	0	94	1	97	0	27	62	0	0	11
	INCIDENT COMMUNICATIONS MANAGER	3	0	28	0	1	0	1	0	0	0	4
	NCIDENT COMMUNICATIONS FECHNICIAN	7	0	42	0	4	0	2	2	1	0	0
	INCIDENT CONTRACT PROJECT INSPECTOR	0	0	4	0	0	0	0	0	0	0	0
	NCIDENT METEOROLOGIST	0	0	25	1	0	0	0	0	0	0	4
	INCIDENT TECHNOLOGY SUPPORT SPECIALIST	15	0	21	0	6	0	2	4	0	1	0
	NCIDENT WEBMASTER	0	0	0	0	0	0	0	0	0	0	1
	Infrared Coordinator, Regional	1	0	1	0	0	0	0	1	0	0	0
	NFRARED INTERPRETER	12	1	14	1	0	0	0	10	0	1	0
	INITIAL ATTACK DISPATCHER	0	0	193	8	1	0	0	0	0	0	68
	NTELLIGENCE LEAD	1	0	2	0	0	0	0	1	0	0	0
	INTELLIGENCE SUPPORT	20	0	23	1	0	0	1	17	1	0	1
	NTERAGENCY RESOURCE REPRESENTATIVE	8	0	8	0	0	0	0	7	0	0	0
	INVESTIGATOR, WILDLAND FIRE, TYPE 1	0	0	1	0	0	0	0	0	0	0	0
	NVESTIGATOR, WILDLAND FIRE, TYPE 2	0	0	0	0	0	0	0	0	0	0	1
	LIAISON OFFICER	16	0	16	0	5	0	3	5	0	0	0
	LOGISTICS SECTION CHIEF TYPE 3	0	0	5	0	0	0	0	0	0	0	1
	LOGISTICS SECTION CHIEF, TYPE 1	6	0	11	0	1	0	1	0	0	0	0
	LOGISTICS SECTION CHIEF, TYPE 2	18	0	21	0	7	0	4	7	0	0	0
	LONG TERM FIRE ANALYST MAC GROUP	4	0	5	0	0	0	0	3	0	1	9
	COORDINATOR				·						0	
	MAFFS LIAISON OFFICER MAFFS TANKER BASE SPECIALIST	0	0	1 5	0	0	0	0	0	0	0	0
	MEDICAL UNIT LEADER	20	0	30	2	8	0	5	3	1	1	2
	MIXMASTER	0	0	12	2	0	0	0	0	0	0	2
	MODULAR AIRBORNE FIRE FIGHTING SYSTEM ASSISTANT LIAISON OFFICER	0	0	3	0	0	0	0	0	0	0	0

							Requ	est Catalo	og Name:	Overh	ead Co	ntinued
Req Category Name	Request Catalog Item Name	Enter	Delete	Place	Retrieve	⊒	Unfill	Reassign	Release	Cancel	Cancel UTF	UTF
	OPERATIONS BRANCH DIRECTOR	9	0	28	3	1	0	1	0	0	0	1
	OPERATIONS SECTION CHIEF, TYPE 1	21	0	32	2	5	1	2	6	0	0	0
	OPERATIONS SECTION CHIEF, TYPE 2	25	0	38	0	8	0	5	10	0	0	1
	OPERATIONS SECTION CHIEF, TYPE 3 (ALL HAZARD)	0	0	1	0	0	0	0	0	0	0	0
	OPERATIONS SECTION CHIEF, TYPE 3 (WILDLAND FIRE)	1	0	0	0	1	0	0	0	0	0	0
	ORDERING MANAGER	19	0	67	2	6	0	5	2	1	2	8
	PARA ARCHAEOLOGIST	0	0	7	0	0	0	0	0	0	0	0
	PARAMEDIC, FIRELINE	0	0	57	3	0	0	0	0	0	0	4
	PARKING TENDER	0	0	0	0	0	0	0	0	0	0	1
	PERSONNEL TIME RECORDER	8	0	31	1	5	0	3	3	0	0	1
	PHOTOGRAPHER	0	0	1	0	0	0	0	0	0	0	0
	PLANNING SECTION CHIEF, TYPE 1	7	0	12	0	0	0	0	0	0	0	1
	PLANNING SECTION CHIEF, TYPE 2	14	0	20	0	6	0	3	6	0	0	0
	PLANNING SECTION CHIEF, TYPE 3	6	0	3	0	5	0	4	1	0	0	2
	PLASTIC SPHERE DISPENSER OPERATOR	1	0	23	1	0	0	1	0	0	0	0
	PRESCRIBED FIRE BURN BOSS, TYPE 1	3	0	3	0	2	0	2	0	0	0	0
	PRESCRIBED FIRE BURN BOSS, TYPE 2	48	0	133	2	40	0	22	20	0	0	3
	PRESCRIBED FIRE BURN BOSS, TYPE 3	0	0	5	0	0	0	0	0	0	0	0
	PRESCRIBED FIRE CREW MEMBER	0	0	9	0	0	0	0	0	0	0	0
	PREVENTION EDUCATION TEAM LEADER	6	0	17	0	0	0	0	6	0	0	0
	PREVENTION EDUCATION TEAM MEMBER	9	1	24	0	0	0	2	6	0	1	1
	PREVENTION TECHNICIAN	0	0	43	1	0	0	0	0	0	0	43
	PROCUREMENT UNIT LEADER	9	0	19	0	1	0	1	0	0	1	15
	PUBLIC INFORMATION OFFICER	9	1	78	2	3	0	2	5	0	1	6
	PUBLIC INFORMATION OFFICER, TYPE 1	18	0	43	0	2	0	2	3	0	0	7
	PUBLIC INFORMATION OFFICER, TYPE 2	22	0	146	3	10	0	5	14	2	0	19
	PUBLIC INFORMATION OFFICER, TYPE 3 (ALL HAZARD)	0	0	2	0	0	0	0	0	0	0	0
	PURCHASING AGENT - FIFTY THOUSAND	0	0	1	0	0	0	0	0	0	0	0
	PURCHASING AGENT - TEN THOUSAND	1	0	7	1	1	0	0	1	0	0	2
												_

							Kequ	est Catalo	og Name:	Overn	eaa Co	ntinuea
Req Category Name	Request Catalog Item Name	Enter	Delete	Place	Retrieve	⊒	Unfill	Reassign	Release	Cancel	Cancel UTF	UTF
	PURCHASING AGENT - TWENTY-FIVE THOUSAND	0	0	2	0	0	0	0	0	0	0	1
	RADIO OPERATOR	3	0	119	2	1	0	0	6	0	0	25
	RAMP MANAGER	0	0	35	1	0	0	0	0	0	0	7
	RECEIVING/DISTRIBUTION MANAGER	10	0	56	3	1	0	0	2	1	1	5
	RESOURCE ADVISOR	0	0	30	0	0	0	0	0	0	0	0
	RESOURCE ADVISOR, WILDFIRE	0	0	3	0	0	0	0	0	0	0	0
	RESOURCE UNIT LEADER	25	0	67	1	9	1	5	7	1	1	8
	RETARDANT CREWMEMBER	0	0	3	0	0	0	0	0	0	0	2
	SAFETY OFFICER, LINE	7	0	127	3	7	0	6	1	0	0	22
	SAFETY OFFICER, TYPE 1	14	0	30	0	2	0	2	1	0	0	0
	SAFETY OFFICER, TYPE 2	13	0	72	2	7	0	3	9	0	0	1
	SAFETY OFFICER, TYPE 3 (ALL HAZARD)	0	0	0	0	0	0	0	0	0	0	1
	SECURITY GUARD (NOT LAW ENFORCEMENT)	0	0	1	1	0	0	0	0	0	0	1
	SECURITY MANAGER	9	0	27	1	2	0	2	1	0	0	4
	SECURITY SPECIALIST - LEVEL 1	8	0	329	18	0	0	0	0	0	0	78
	SECURITY SPECIALIST - LEVEL 2	0	0	198	6	0	0	0	0	0	0	72
	SERVICE BRANCH DIRECTOR	1	0	3	0	0	0	0	0	0	0	1
	SHORT HAUL SPOTTER	2	0	3	1	1	0	1	0	0	0	0
	SHORT HAULER	3	0	3	0	3	0	1	2	0	0	0
	SINGLE ENGINE AIR TANKER MANAGER	0	0	40	4	0	0	0	0	0	0	2
	SITUATION UNIT LEADER	15	0	32	0	7	0	5	3	0	0	4
	SMOKEJUMPER	0	0	0	0	0	0	0	1	0	0	0
	SPECIALTY TRACKED EQUIPMENT OPERATOR	0	0	5	0	0	0	0	0	0	0	0
	STAGING AREA MANAGER	0	0	9	0	0	0	0	0	0	0	6
	STATUS CHECK-IN RECORDER	20	0	34	0	7	0	5	1	0	1	0
	STRATEGIC OPERATIONAL PLANNER	19	0	24	1	0	0	0	18	1	1	16
	STRIKE TEAM LEADER, CREW	6	0	12	0	3	0	3	1	0	0	0
	STRIKE TEAM LEADER, ENGINE	1	0	31	1	5	0	3	2	0	0	1
	STRIKE TEAM LEADER, HEAVY EQUIPMENT	0	0	1	0	0	0	0	0	0	0	0
	STRUCTURAL PROTECTION SPECIALIST	5	0	27	1	1	0	0	1	0	0	16
	SUPERVISORY DISPATCHER	5	0	52	2	0	0	0	4	1	0	11
	SUPPLY UNIT LEADER	16	0	28	3	5	0	3	1	2	0	0
	SUPPORT BRANCH DIRECTOR	0	0	1	0	0	0	0	0	0	0	0
	SUPPORT DISPATCHER	23	0	171	5	0	0	0	27	0	0	5
	TAKEOFF AND LANDING COORDINATOR	0	0	1	0	0	0	0	0	0	0	3

Req Category Name	Request Catalog Item Name	Enter	Delete	Place	Retrieve	⊒	Unfill	Reassign	Release	Cancel	Cancel	U
	TASK FORCE LEADER	53	1	298	12	41	0	32	11	1	2	2
	TECHNICAL SPECIALIST	111	0	283	8	17	2	11	67	6	3	13
	TIME UNIT LEADER	15	0	32	4	7	0	5	2	0	0	4
	TRACTOR PLOW OPERATOR	0	0	5	0	0	0	0	0	0	0	3
	TRACTOR PLOW OPERATOR, INITIAL ATTACK	0	0	24	0	0	0	0	0	0	0	8
	TRAINING SPECIALIST	14	0	24	0	2	0	2	6	0	0	1
	VIDEO CAMERA OPERATOR	0	0	1	0	0	0	0	0	0	0	0
	WAREHOUSE MATERIALS HANDLER	0	0	12	0	0	0	0	0	0	0	0
	WAREHOUSE MATERIALS HANDLER LEADER	0	0	8	0	0	0	0	0	0	0	0
	WILDLAND FIRE INVESTIGATOR	0	0	22	0	0	0	0	0	0	0	9
	Summary	3,129	12	8,808	268	2,102	9	889	1,493	54	44	874



NC-NCS Clear Creek Fire 2016

National Incident Management Organization-NIMO

Southern Area did not host any Area Command Teams in 2016, but did host Hahnenberg's NIMO team for 11 days for National Forest of North Carolina Large Fire Support.

Incident Dispatch	Incident Number	Incident Name	Assignment Name	Mob ETD	Demob ETA	Days Assigned
NC-NCC	NC-NCF-160267	NCF Preposition Large Fire Support	TEAM - IMT - NIMO - NW - Hahnenberg (OR-NWC)	11/29/16	12/9/16	11

Southern Area's NIMO teams were assigned to incidents both within the Southern Area and out west in the Great Basin & Rocky Mountain areas.

Incident Dispatch	Incident Number	Inc Name	Assignment Name	Mob ETD	Demob ETA	Days Assigned
NC-NCC	NC-NCF-160267	NCF Preposition Large Fire Support	TEAM - IMT - NIMO – Reinarz (VA-VIC)	11/9/16	12/10/16	32
UT-CDC	UT-DIF-000219	Saddle	TEAM - IMT - NIMO – Reinarz (VA-VIC)	6/20/16	7/9/16	20
Incident Dispatch	Incident Number	Inc Name	Assignment Name	Mob ETD	Demob ETA	Days Assigned
CO-RMC	CO-RTF-000088	Beaver Creek	TEAM - IMT - NIMO- SA - Quesinberry (VA-VIC)	7/29/16	8/22/16	25

Type 1 Incident Management Teams

During the 2016 Fall Fire Season, the Southern Area mobilized our Type 1 Incident Management Teams on five separate occasions within the geographic area. The Southern Area hosted two Oregon Type 1 Incident Management Teams on the Party Rock and Rock Mountain incidents. Additionally, the Blue Southern Area Type 1 IMT was mobilized to the Great Basin geographic area.

		In Area In	cident Management T	eams		
Red Team, Re	esource Nan	ne: TEAM - IMT - T1 - SA -	DUEITT (GA-SAC)			
Incident GACC	Incident Dispatch	Incident Number	Incident Name	Mob ETD	Demob ETA	Days Assigned
	VA-EICS	VA-SHP-160006	Rocky Mtn	4/18/16	5/02/16	15
GA-SAC	NC-NCC	NC-NCF-160247	Boteler	11/1/16	11/23/16	23
	TN-GSPC	TN-GSP-016062	Chimney Tops 2	11/28/16	12/10/16	13
Blue Team, Re	esource Nar	me: TEAM - IMT - T1 - SA -	WILKINS (GA-SAC)			
Incident GACC	Incident Dispatch	Incident Number	Incident Name	Mob ETD	Demob ETA	Days Assigned
UT-GBC	ID-BDC	ID-BOF-000539	Pioneer	8/7/16	8/22/16	16
	GA-SAC	GA-SAC-201701	FY 2017 SACC Support	11/5/16	11/9/16	5
GA-SAC	NC-ECAC	NC-ECA-000031	Dobson 3	11/9/16	11/16/16	8
	NC-NCC	NC-NCF-160247	Boteler	11/19/16	12/9/16	21

		Out of Area	Incident Managemer	nt Teams		
Resource Nar	ne: TEAM -	IMT - T1 - NW -LIVINGSTON	I (OR-NWC)			
Incident GACC	Incident Dispatch	Incident Number	Incident Name	Mob ETD	Demob ETA	Days Assigned
GA-SAC	GA-GIC	GA-CHF-160079	Rock Mountain	11/12/16	11/29/16	18
Resource Nar	ne: TEAM -	IMT - T1 - 1 BUCKMAN (OR	-ORC)			
Incident GACC	Incident Dispatch	Incident Number	Incident Name	Mob ETD	Demob ETA	Days Assigned
GA-SAC	NC-NCSC	NC-NCS-1600031	Party Rock	11/18/16	12/5/16	18

Type 2 Incident Management Teams

During the 2016 Fall Fire Season, the Type 2 Incident Management Teams from the Southern Area were assigned for 61 days. The Southern Area also hosted 6 Type 2 IMTs from Eastern Area, South Ops, Rocky Mountain, and Northern Rockies for a combination of preparedness and wildfire orders.

			In Area Incident Management Teams			
Resourc	e Name: TEA	M - IMT - T2 - GB - TI	EAM 6 - CHADWICK (UT-GBC)			
Incident GACC	Incident Dispatch	Incident Number	Incident Name	Mob ETD	Demob ETA	Days Assigned
	GA-GIC	GA-CHF-160052	ROUGH RIDGE	11/3/16	11/20/16	18
GA-SAC	GA-GIC	GA-CHF-160079	ROCK MOUNTAIN	11/27/16	12/8/16	12
	TN-TNC	TN-CNF-000188	CHEROKEE NORTH ZONE COMPLEX	4/19/16	4/28/16	10
Resourc	e Name: TEA	M - IMT - T2 - COOS	SA (GA-GASC)			
Incident GACC	Incident Dispatch	Incident Number	Incident Name	Mob ETD	Demob ETA	Days Assigned
GA-SAC	GA-GASC	GA-GAS-160003	COOSA FIRES 17	11/15/16	12/5/16	21

		0	ut of Area Incident Management Tean	ns		
Resourc	e Name: TE	AM - IMT - T2 - GB - T	EAM 6 - CHADWICK (UT-GBC)			
Incident GACC	Incident Dispatch	Incident Number	Incident Name	Mob ETD	Demob ETA	Days Assigned
GA-SAC	KY-KIC	KY-KIC-160002	KICC SUPPORT 2016	11/13/16	11/28/16	16
Resourc	e Name: TE	AM - IMT - T2 - IC PISA	AREK (MN-MFC)			
Incident GACC	Incident Dispatch	Incident Number	Incident Name	Mob ETD	Demob ETA	Days Assigned
GA-SAC	GA-SAC	GA-SAC-201701	FY 2017 SACC SUPPORT->Knoxville Mob Center	11/19/16	12/5/16	17
Resourc	e Name: TE	AM - IMT - T2 - EASTE	RN AREA (WI-EACC)			
Incident GACC	Incident Dispatch	Incident Number	Incident Name	Mob ETD	Demob ETA	Days Assigned
GA-SAC	GA-SAC	GA-SAC-201701	FY 2017 SACC SUPPORT->Knoxville Mob	11/9/16	11/22/16	14
GA-3AC	GA-JAC	GA-3AC-201701	Center	12/1/16	12/14/16	14
Resourc	e Name: TE	AM - IMT - T2 - RM - E	LUE - ESPERANCE (CO-RMC)			
Incident GACC	Incident Dispatch	Incident Number	Incident Name	Mob ETD	Demob ETA	Days Assigned
	VA-VIC	VA-VAF-000255	Raven Rock	11/4/16	11/5/16	2
GA-SAC	GA-SAC	GA-SAC-201701	FY 2017 SACC Support	11/5/16	12/8/16	34
	NC-NCC	NC-NCF-160295	Maple Springs->Old Roughy	11/8/16	11/24/16	17
Resourc	e Name: TE	AM - IMT - T2 - NR - T	HOMPSON (MT-NRC)			
Incident GACC	Incident Dispatch	Incident Number	Incident Name	Mob ETD	Demob ETA	Days Assigned
GA-SAC	GA-SAC	GA-SAC-201701	FY 2017 SACC Support-> Staging	11/16/16	12/9/16	24
GA-SAC	NC-NCC	NC-NCS-160054	Clear Creek	11/21/16	12/4/16	14
Resourc	e Name: TE	AM - IMT - T2 - LONG	- CA - FOGLE #1 (CA-OSCC)			
Incident GACC	Incident Dispatch	Incident Number	Incident Name	Mob ETD	Demob ETA	Days Assigned
GA-SAC	GA-SAC	GA-SAC-201701	FY 2017 SACC Support -> Staging	11/9/16	11/16/16	8
0/13/10	GA-GIC	GA-CHF-160052	Rough Ridge Fire	11/16/16	11/28/16	13

Type 3 Incident Management Teams

Fish and Wildlife Service mobilized their Type 3 Team for Hurricane Matthew response. The Southern Area hosted 7 Type 3 IMTs from Southwest, Rocky Mountain, Great Basin, and Northern Rockies for a combination of preparedness and wildfire orders.

		In Are	a Incident Management	Teams		
Resource No	ame: TEAM - I	MT - T3 - SHORT - S	SA- 4FWS			
Incident GACC	Incident Dispatch	Incident Number	Incident Name	Mob ETD	Demob ETA	Days Assigned
GA-SAC	GA-GIC	GA-R4R-201701	HURRICANE MATTHEW REGION 4 FWS RESPONSE	10/7/16	10/18/16	12

		Out of A	rea Incident Manageme	ent Teams		
Resource No	ame: TEAM - I	MT - T3 - NV - CAII				
Incident GACC	Incident Dispatch	Incident Number	Incident Name	Mob ETD	Demob ETA	Days Assigned
GA-SAC	NC-NCC	NC-NCF-170006	SEVERITY FY 17 NC-NCF	11/3/16	12/6/16	34
Resource No	ame: TEAM - I	MT - T3 - NV - SAU	CEDO (UT-GBC)			
Incident GACC	Incident Dispatch	Incident Number	Incident Name	Mob ETD	Demob ETA	Days Assigned
GA-SAC	GA-SAC	GA-SAC-201701	FY 2017 SACC Support	11/12/16	11/13/16	2
	NC-ECAC	NC-ECA-000031	Dobson 3	11/13/16	11/26/16	14
		Resource Na	me: TEAM - IMT - T3 - UT - O	STLER (UT-GBC)	
Incident GACC	Incident Dispatch	Incident Number	Incident Name	Mob ETD	Demob ETA	Days Assigned
GA-SAC	GA-SAC	GA-SAC-201701	FY 2017 SACC Support	11/16/16	11/19/16	4
	SC-SCC	SC-SCS-109162	PINNACLE MOUNTAIN	11/19/17	12/5/17	17
		Resource Na	me: TEAM - IMT - T3 - CAT T	EAM (MT-MCC)	
Incident GACC	Incident Dispatch	Incident Number	Incident Name	Mob ETD	Demob ETA	Days Assigned
	GA-SAC	GA-SAC-201701	FY 2017 SACC Support	11/11/16	11/14/16	4
GA-SAC	VA-VAF	VA-VAF-170002	FY17 GW & JEFF SUPPORT	11/14/16	11/21/16	8
	VA-VAF	VA-VAF-160311	MOUNT PLEASANT	11/21/16	12/1/16	11
		Resource No	me: TEAM - T3 - IDCDC - W	EEKS (ID-CDC)		
Incident GACC	Incident Dispatch	Incident Number	Incident Name	Mob ETD	Demob ETA	Days Assigned
24242	GA-SAC	GA-SAC-201701	FY 2017 SACC Support	11/20/16	11/24/16	5
GA-SAC	NC-NCSC	NC-NCS-160059	HORTON	11/24/16	12/5/16	12
		Resource N	ame: TEAM - IMT - T3 - HUN	ITER (OR-LFC)		
Incident GACC	Incident Dispatch	Incident Number	Incident Name	Mob ETD	Demob ETA	Days Assigned
GA-SAC	GA-GIC	GA-CHF-160052	ROUGH RIDGE FIRE	11/25/16	12/3/16	9
	Resc	ource Name: TEAM	- IMT - T3 - RM - CO-DFPC	- Team GRAY (CO-RMC)	
Incident GACC	Incident Dispatch	Incident Number	Incident Name	Mob ETD	Demob ETA	Days Assigned
GA-SAC	GA-SAC	GA-SAC-201701	FY 2017 SACC Support	11/27/16	12/6/16	20
OA-3AC	TN-GSPC	TN-GSP-016062	CHIMNEY TOPS 2	11/29/16	12/15/16	17

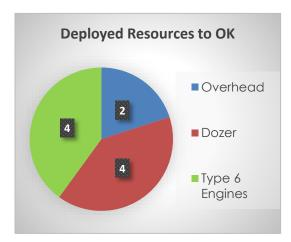
Southern Area Buying Teams

Buying Teams from the Southern Area were mobilized six times for a total of 98 days on assignment. The teams supported incidents within the Southern and Rocky Mountain geographic areas. Four buying teams from outside the GACC came to support Southern Area incidents.

	Name: IEA <i>l</i>	M - BUYING - SA - TAY	YLOR (GA-SAC)			
Incident GACC	Incident Dispatch	Incident Number	Incident Name	Mob ETD	Demob ETA	Days Assigned
	WY-RWC	WY-UIX-160200	TOKEWANNA			
CO D14C		WY-SHF-000267	LAVA MOUNTAIN	0/1/1/	0/17/1/	1.7
CO-RMC	WY-CDC	WY-PAX-000393	WHIT	8/1/16	8/17/16	17
		WY-SHF-000428	HUNTER PEAK			
24242	NC-NCC	NC-NCF-160247	BOTELER	11/2/16	11/20/16	19
GA-SAC	TN-GSPC	TN-GSP-016062	CHIMNEY TOPS 2	11/30/16	12/11/16	12
Resource	Name: TEA/	M - BUYING - SA - CH	EEKS (GA-SAC)			
Incident GACC	Incident Dispatch	Incident Number	Incident Name	Mob ETD	Demob ETA	Days Assigned
CO-RMC	CO-PBC	CO-PSF-001022	HAYDEN PASS	07/11/16	07/26/16	16
GA-SAC	NC-NCC	NC-NCF-160247	DOBSON 3 -> BOTELER	11/11/16	11/27/16	17
Resource	Name: TEA/	M - BUYING - NC-NC	S - BIRCHFIELD (NC-NCSC)			
Incident GACC	Incident Dispatch	Incident Number	Incident Name	Mob ETD	Demob ETA	Days Assigned
GA-SAC	NC-NCSC	NC-NCS-160150	WHIPPING CREEK ROAD	4/20/16	5/6/16	17
GA-SAC	110 11030	110 1103 100130	WITH THIS CKLLK KOAD	4/20/10	3/0/10	17
GA-SAC	140 14030	110 1103 100100	WIIII I ING CKEEK KOAD	4/20/10	3/0/10	17
			AL TEAM 1 - GB - HUSTON (UT-GBC)	4/20/10	3/0/10	17
				Mob ETD	Demob ETA	Days Assigned
Resource Incident GACC	Name: TEA/	M - BUYING - NATION	AL TEAM 1 - GB - HUSTON (UT-GBC)		Demob	Days
Resource	Name: TEA/	M - BUYING - NATION Incident Number	AL TEAM 1 - GB - HUSTON (UT-GBC) Incident Name	Mob ETD	Demob ETA	Days Assigned
Resource Incident GACC GA-SAC	Incident Dispatch VA-EICS GA-SAC	M - BUYING - NATION Incident Number VA-SHP-160006 GA-SAC-201701	AL TEAM 1 - GB - HUSTON (UT-GBC) Incident Name ROCKY MTN FIRE 2016	Mob ETD 4/21/16	Demob ETA 5/2/16	Days Assigned 12
Resource Incident GACC GA-SAC	Incident Dispatch VA-EICS GA-SAC	M - BUYING - NATION Incident Number VA-SHP-160006 GA-SAC-201701	Incident Name ROCKY MTN FIRE 2016 FY 2017 SACC SUPPORT	Mob ETD 4/21/16	Demob ETA 5/2/16	Days Assigned 12
Resource Incident GACC GA-SAC Resource Incident	Incident Dispatch VA-EICS GA-SAC Name: TEA/	M - BUYING - NATION Incident Number VA-SHP-160006 GA-SAC-201701 M - BUYING - T1 - TEA	Incident Name ROCKY MTN FIRE 2016 FY 2017 SACC SUPPORT M 1 -GARLEB (CA-ONCC)	Mob ETD 4/21/16 11/18/16	Demob ETA 5/2/16 12/5/16	Days Assigned 12 18
Resource Incident GACC GA-SAC Resource Incident GACC GA-SAC	Incident Dispatch VA-EICS GA-SAC Name: TEAI Incident Dispatch GA-SAC	M - BUYING - NATION Incident Number VA-SHP-160006 GA-SAC-201701 M - BUYING - T1 - TEA Incident Number	Incident Name ROCKY MTN FIRE 2016 FY 2017 SACC SUPPORT M 1 -GARLEB (CA-ONCC) Incident Name FY 2017 SACC SUPPORT	Mob ETD 4/21/16 11/18/16 Mob ETD	Demob ETA 5/2/16 12/5/16 Demob ETA	Days Assigned 12 18 Days Assigned
Resource Incident GACC GA-SAC Resource Incident GACC GA-SAC	Incident Dispatch VA-EICS GA-SAC Name: TEAI Incident Dispatch GA-SAC	M - BUYING - NATION Incident Number VA-SHP-160006 GA-SAC-201701 M - BUYING - T1 - TEA Incident Number GA-SAC-201701	Incident Name ROCKY MTN FIRE 2016 FY 2017 SACC SUPPORT M 1 -GARLEB (CA-ONCC) Incident Name FY 2017 SACC SUPPORT	Mob ETD 4/21/16 11/18/16 Mob ETD	Demob ETA 5/2/16 12/5/16 Demob ETA	Days Assigned 12 18 Days Assigned
Resource Incident GACC GA-SAC Resource Incident GACC GA-SAC Resource	Incident Dispatch VA-EICS GA-SAC Name: TEAI Incident Dispatch GA-SAC	M - BUYING - NATION Incident Number VA-SHP-160006 GA-SAC-201701 M - BUYING - T1 - TEA Incident Number GA-SAC-201701 M - BUYING - EA (NOI	Incident Name ROCKY MTN FIRE 2016 FY 2017 SACC SUPPORT M 1 -GARLEB (CA-ONCC) Incident Name FY 2017 SACC SUPPORT RTHROP) (WI-EACC)	Mob ETD 4/21/16 11/18/16 Mob ETD 11/5/16	Demob ETA 5/2/16 12/5/16 Demob ETA 11/21/16	Days Assigned 12 18 Days Assigned 17 Days
Resource Incident GACC GA-SAC Incident GACC GA-SAC Resource Incident GACC GA-SAC GACC GA-SAC	Incident Dispatch VA-EICS GA-SAC Incident Dispatch GA-SAC Incident Dispatch GA-SAC Incident Dispatch GA-SAC Incident Dispatch GA-SAC	M - BUYING - NATION Incident Number VA-SHP-160006 GA-SAC-201701 M - BUYING - T1 - TEA Incident Number GA-SAC-201701 M - BUYING - EA (NOI Incident Number	Incident Name ROCKY MTN FIRE 2016 FY 2017 SACC SUPPORT M 1 -GARLEB (CA-ONCC) Incident Name FY 2017 SACC SUPPORT RTHROP) (WI-EACC) Incident Name FY 17 CHATTOCONEE FIRE SUPPORT	Mob ETD 4/21/16 11/18/16 Mob ETD 11/5/16 Mob ETD	Demob ETA 5/2/16 12/5/16 Demob ETA 11/21/16	Days Assigned 12 18 Days Assigned 17 Days Assigned
Resource Incident GACC GA-SAC Incident GACC GA-SAC Resource Incident GACC GA-SAC GACC GA-SAC	Incident Dispatch VA-EICS GA-SAC Incident Dispatch GA-SAC Incident Dispatch GA-SAC Incident Dispatch GA-SAC Incident Dispatch GA-SAC	M - BUYING - NATION Incident Number VA-SHP-160006 GA-SAC-201701 M - BUYING - T1 - TEA Incident Number GA-SAC-201701 M - BUYING - EA (NOI Incident Number GA-CHF-017004	Incident Name ROCKY MTN FIRE 2016 FY 2017 SACC SUPPORT M 1 -GARLEB (CA-ONCC) Incident Name FY 2017 SACC SUPPORT RTHROP) (WI-EACC) Incident Name FY 17 CHATTOCONEE FIRE SUPPORT	Mob ETD 4/21/16 11/18/16 Mob ETD 11/5/16 Mob ETD	Demob ETA 5/2/16 12/5/16 Demob ETA 11/21/16	Days Assigned 12 18 Days Assigned 17 Days Assigned

2016 Compact Dispatches

South Central Compact

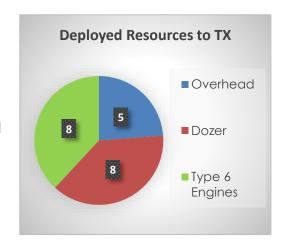


On February 19th, Oklahoma requested that the South Central Forest Fire Compact be activated due to increased fire activity and forecasted weather.

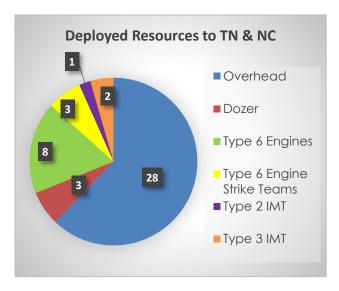
On March 23rd, the Texas State Lone Star Type 2 IMT (Hannemann) was dispatched to the Anderson Creek Fire in Oklahoma.

On April 5th, the 350 Complex Fire in Oklahoma began, and the Texas State Lone Star Type 2 IMT (Hanneman) was again dispatched.

The extreme fire conditions lessened toward the end of April and the South Central Forest Fire Compact closed on April 25th. **Total number of compact personnel deployed was 118.**



Southeastern Compact



On November 3rd, Tennessee requested the Southeastern Forest Fire Compact to be activated due to the increased fire activity and forecasted weather.

The extreme fire conditions abated at the end of November and the Compact was closed on December 8th. **A total of 153 personnel were deployed.**