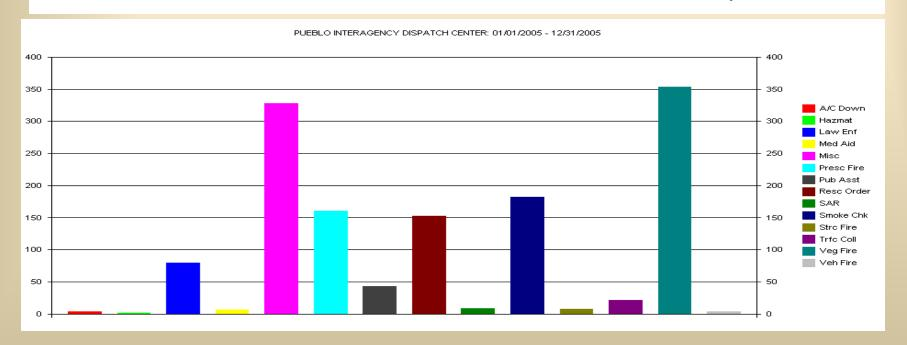
## PIDC 2005 ANNUAL REPORT

- PIDC had an active year making up almost 50% of the regions total acres burned with 50% of those acres coming from Kansas.
- There was 1 type 1, 1 type 2 and 4 type 3 incidents in our zone. We recorded Wildland fires in every month of the year showing that there is no such thing as an established season as we burned all year long due to our geographic area we cover from plains to the mountains.
- We started out fairly normal with moisture and temperatures throughout the zone and experienced our normal lightning and human activity. There were fewer wind events during the spring and summer but more during the fall and winter. We normally see a slow down in September and this year we went into a fall season actively burning into October.
- We staffed 24 hours to support going incidents 34 days which was less then normal. We had an expanded organization in place for 21 days during our highest fire activity period and used expanded overall for 39 days.
- One of the biggest highlights of the year came when a SEAT Base was established in Elkhart, Ks. The first of its kind since PIDC had been established. Along with mobilizing 60 Type 1 and 2 engines for structure protection on the Mason incident, PIDC was able to fill 54 of the engines from within zone which assisted in no structures being lost during the incident.
- We ended the year going from very mild weather to very cold weather back to above normal temperatures with records for Christmas day of 73 degrees, which has led to less rain and snow for our area for the last 2 months of the year.
- PIDC is still seeing an increase of incidents ranging from 2% to 7% each of the last 3 years while the budget continues to decrease.
- The second notable point was the successful incorporation of the San Luis Valley fire program into PIDC, where we provided dispatching service for the Rio Grande N.F., San Luis Valley public Lands Center-BLM and the National Park Service.

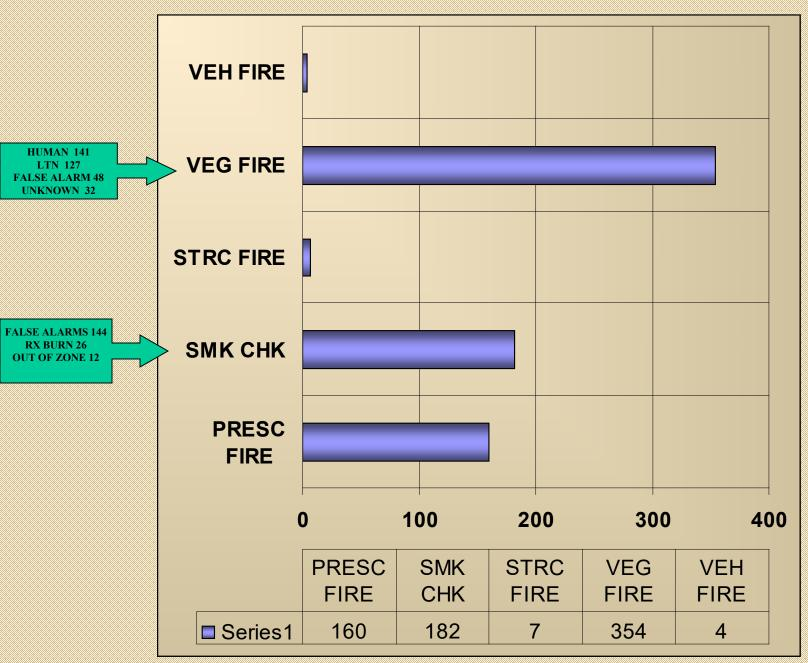
### YEAR TO DATE PIDC INCIDENTS 1,350

WildCAD
PUEBLO INTERAGENCY DISPATCH CENTER: 01/01/2005 - 12/31/2005
All Incident Types

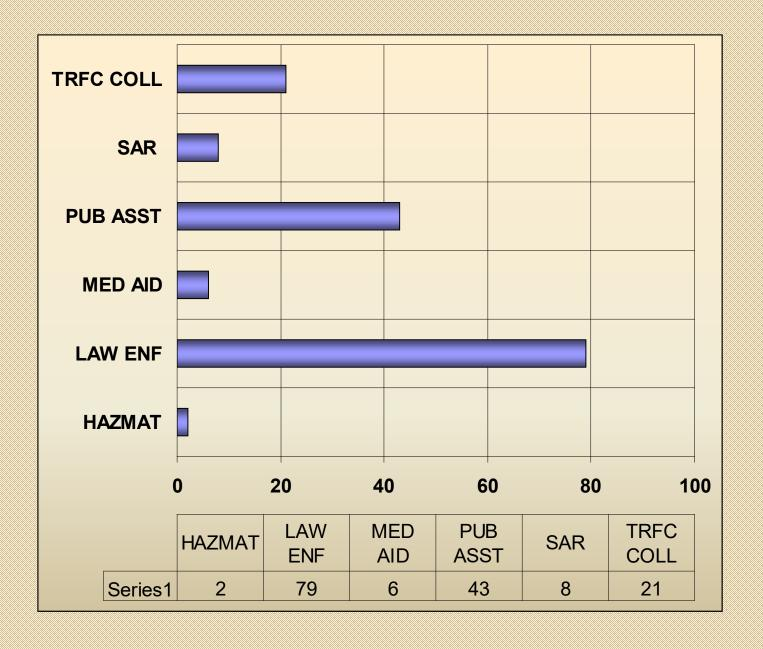
Incident Type	Count
A/C Down	4
Hazmat	2
Law Enf	79
Med Aid	6
Misc	328
Presc Fire	160
Pub Asst	43
Resc Order	152
SAR	8
Smoke Chk	182
Strc Fire	7
Trfc Coll	21
Veg Fire	354
Veh Fire	4
Total:	1,350



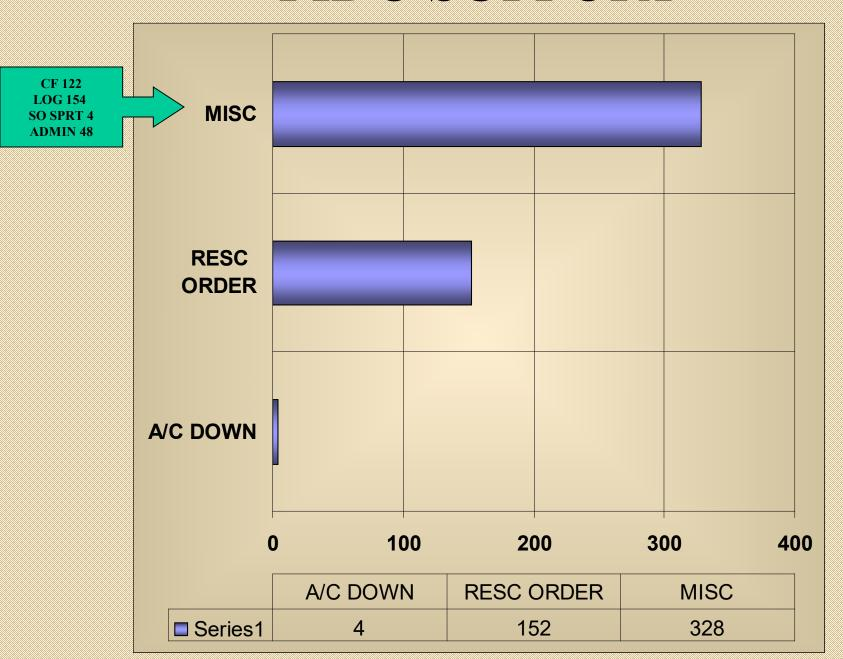
## PIDC FIRE INCIDENTS



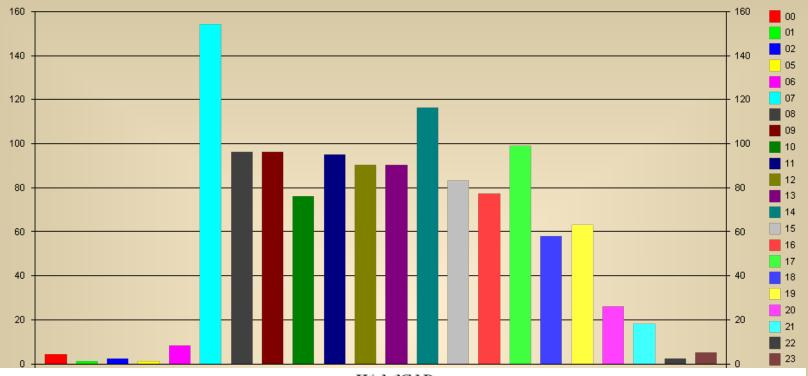
# NON FIRE INCIDENTS



# PIDC SUPPORT



### PIDC INCIDENTS BY HOUR




WildCAD

PUEBLO INTERAGENCY DISPATCH CENTER: 01/01/2005 - 12/31/2005

All Incident Types

Initial Hour	Count
00	4
01	1
02	2
05	1
06	8
07	155
os	112
09	106
10	87
11	106
12	97
13	96
14	122
15	89
16	87
17	102
18	60
19	63
20	26
21	19
22	2
23	5
Total:	1,350

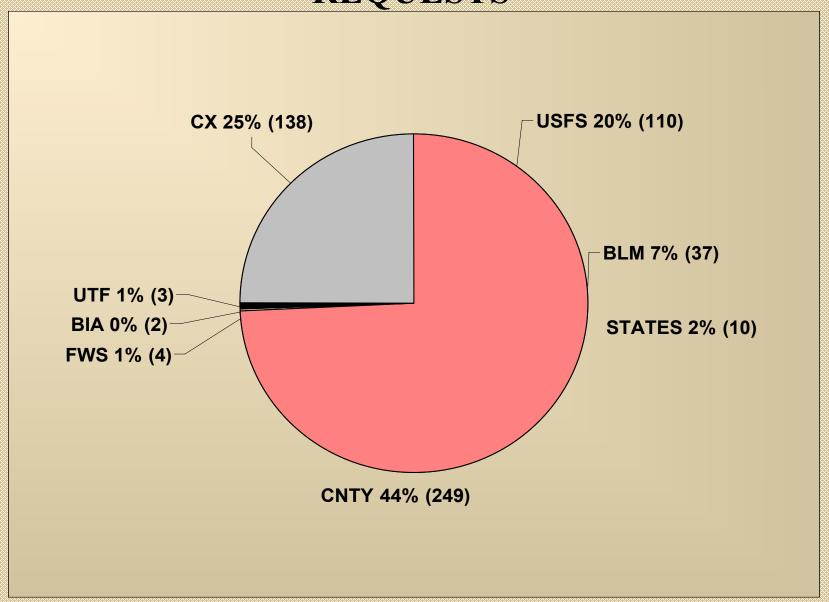
### PIDC INCIDENTS BY DAY



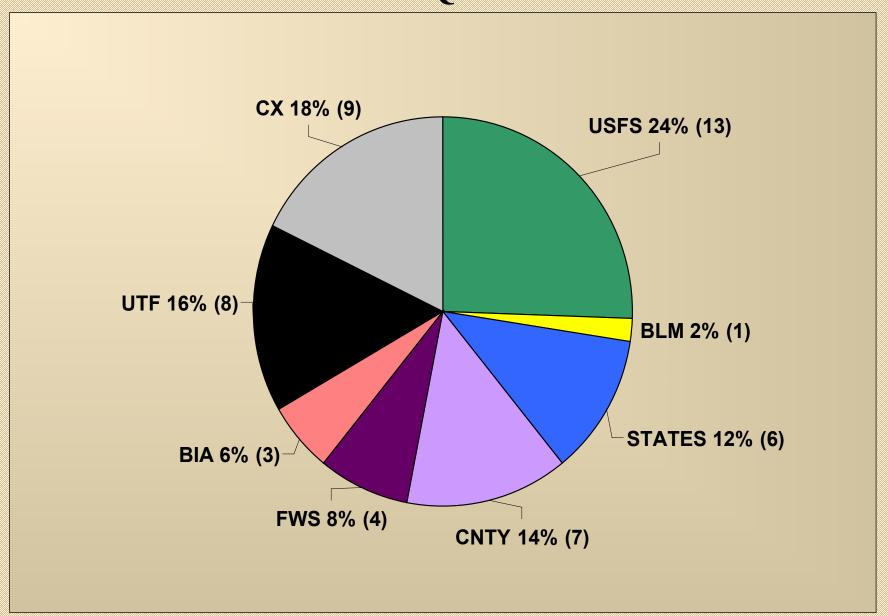
PUEBLO INTERAGENCY DISPATCH CENTER: 01/01/2005 - 12/31/2005 All Incident Types

Day of Week	Count
Sun	228
Mon	183
Tue	178
Wed	184
Thu	187
Fri	186
Sat	204
Total:	1.350

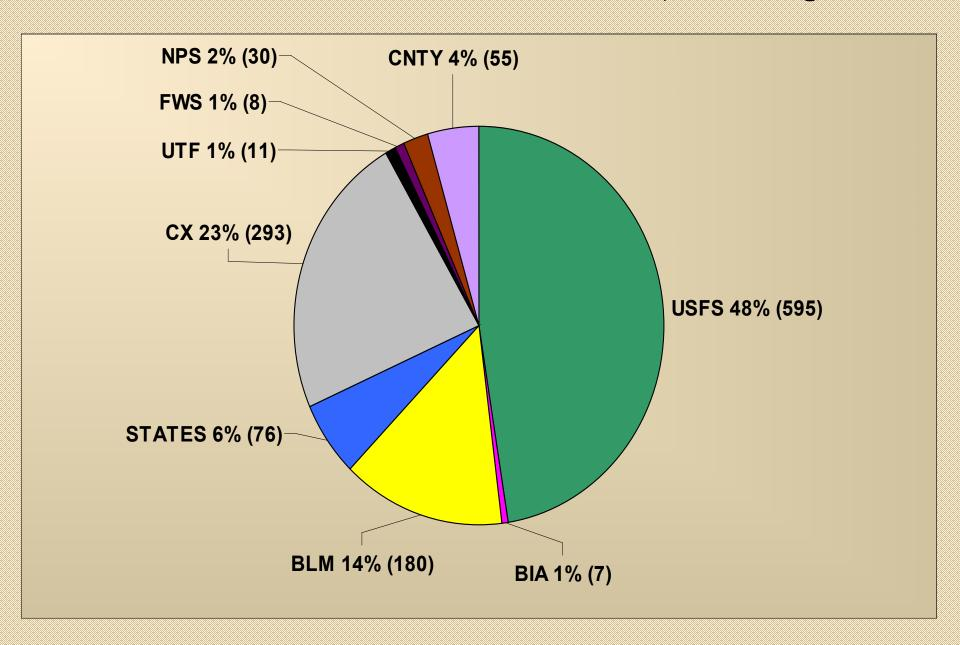
## IN ZONE EQUIPMENT 34 ORDERS 553 REQUESTS



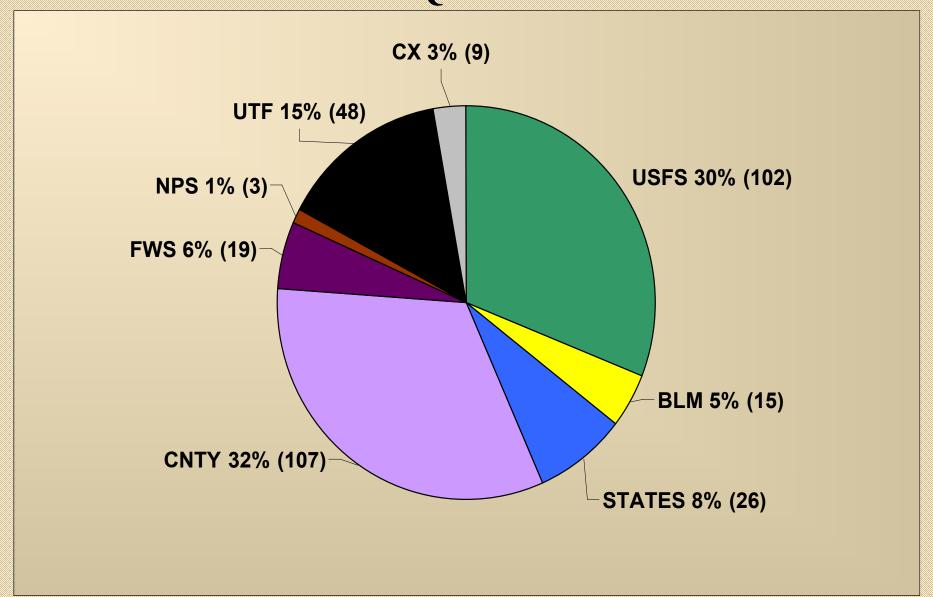
# OUT OF ZONE EQUIPMENT 27 ORDERS FOR 51 REQUESTS



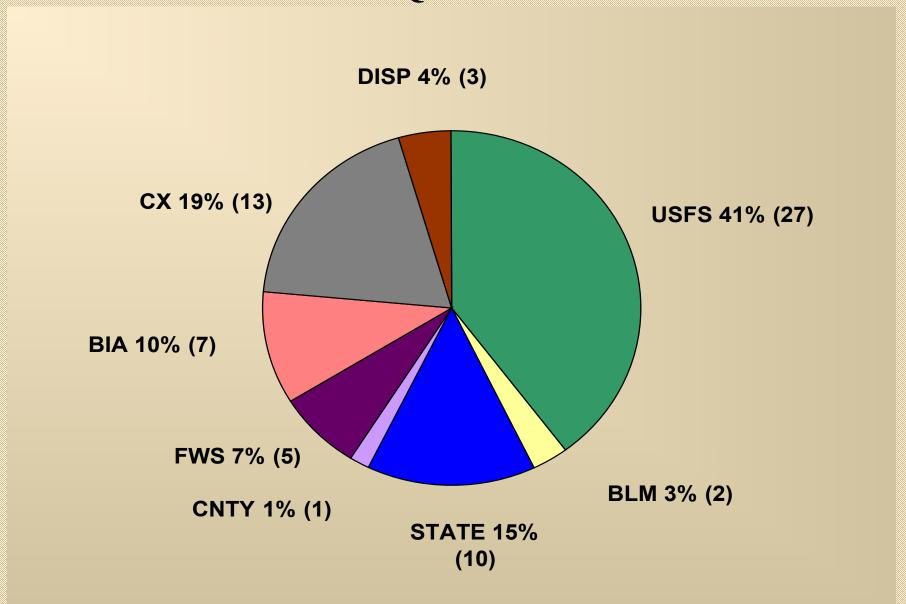
### IN ZONE OVERHEAD 41 ORDERS 1,255 REQUESTS



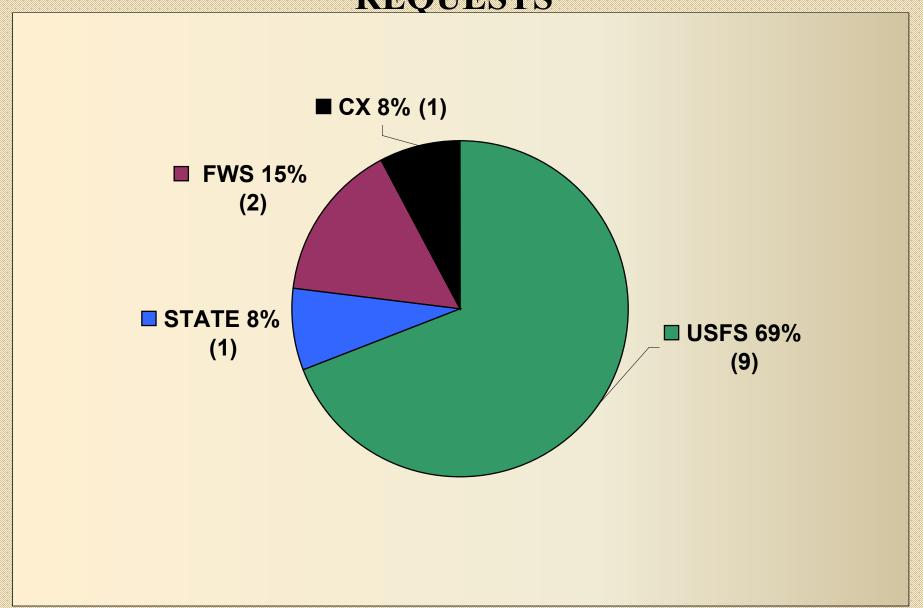
## OUT OF ZONE OVERHEAD 120 ORDERS 329 REQUESTS



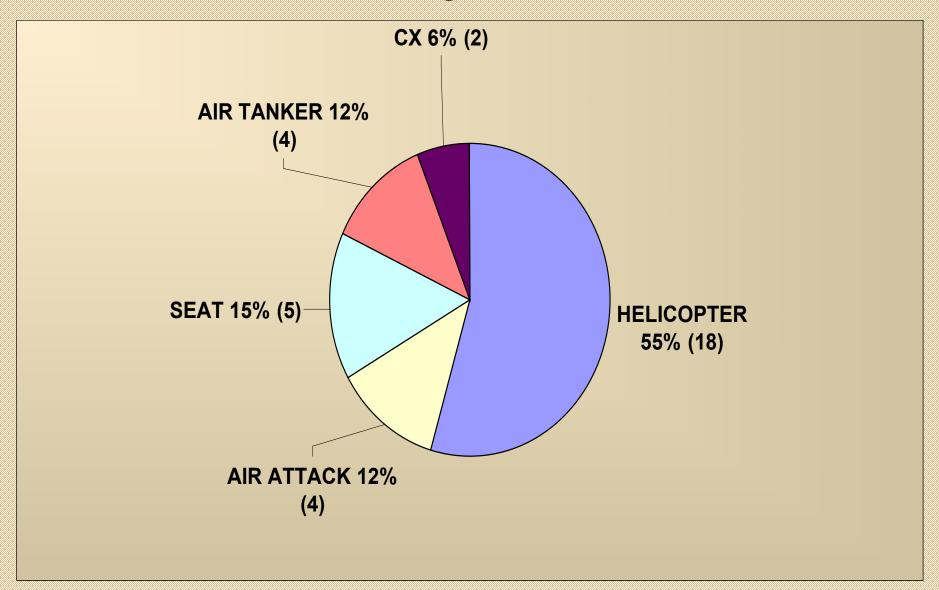
# IN ZONE CREW ORDERS 14 ORDERS FOR 68 REQUESTS



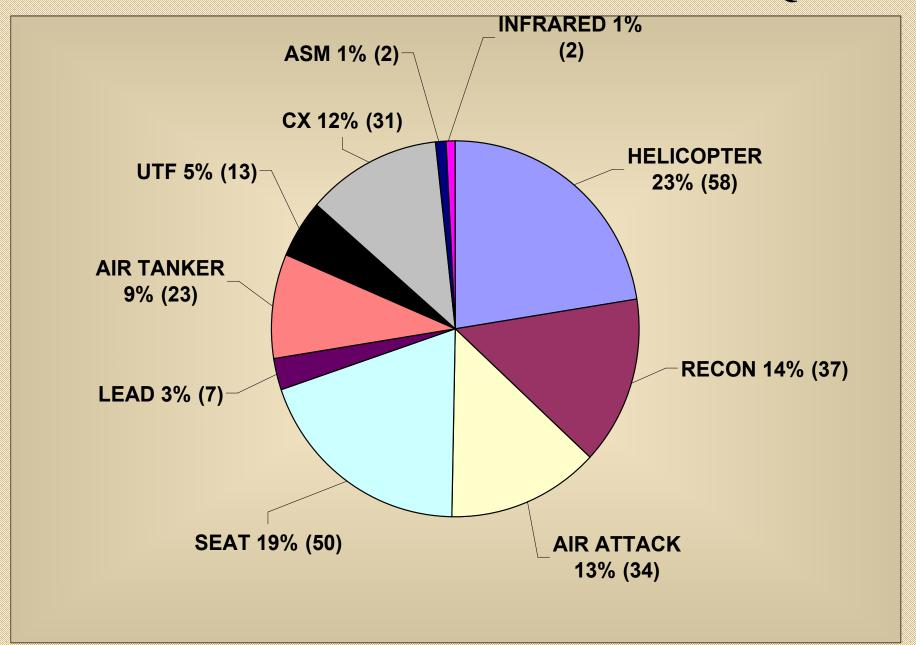
# OUT OF ZONE CREW ORDERS 14 ORDERS 13 REQUESTS



# OUT OF ZONE AIRCRAFT 16 INCIDENTS 33 REQUESTS



### IN ZONE AIRCRAFT 55 INCIDENTS 257 REQUESTS



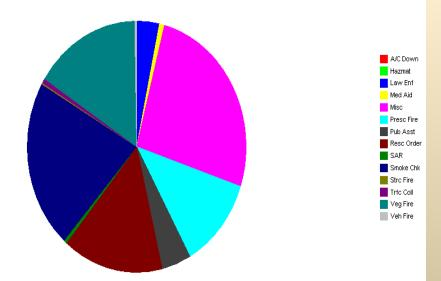
#### PREVIOUS YEAR ACTIVITY

WildCAD

PUEBLO INTERAGENCY DISPATCH CENTER: 01/01/2003 - 12/31/2003 All Incident Types

Incident Type	Count
A/C Down	1
Hazmat	1
Law Enf	43
Med Aid	9
Misc	344
Presc Fire	155
Pub Asst	58
Resc Order	196
SAR	6
Smoke Chk	287
Strc Fire	3
Trfc Coll	8
Veg Fire	207
Veh Fire	3
Total:	1,321

PUEBLO INTERAGENCY DISPATCH CENTER: 01/01/2003 - 12/31/2003

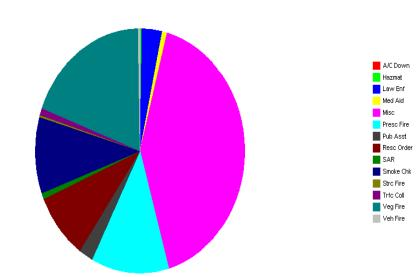


#### WildCAD


PUEBLO INTERAGENCY DISPATCH CENTER: 01/01/2004 - 12/31/2004 All Incident Types

Incident Type	Count
A/C Down	2
Hazmat	2
Law Enf	43
Med Aid	10
Misc	558
Presc Fire	162
Pub Asst	29
Resc Order	120
SAR	10
Smoke Chk	137
Strc Fire	4
Trfc Coll	12
Veg Fire	258
Veh Fire	3
Total:	1,350

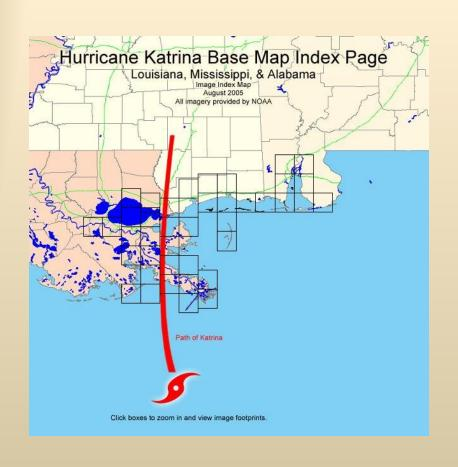
PUEBLO INTERAGENCY DISPATCH CENTER: 01/01/2004 - 12/31/2004



### 2005 TRAVEL COSTS \$88,044.55



# **HURRICAN KATRINA**





### HURRICAN SUPPORT ORDERS

HUNNICAN SUFFUNI UND	LNO
Stinnis space center	Mississippi
Katrina staging	Georgia
Katrina Support -Custer	Louisiana
Katrina Support-San Antonio	Texas
Katrina Mississippi	Mississippi
Katrina Base Camp New Orleans	Louisiana
Katrina Distribution	Louisiana
Katrina Lone Star IMT	Louisiana
Katrina Jackson Square	Louisiana
Katrina Trailer Inventory	Louisiana
Katrina Stennis	Mississippi
Katrina LSU Base Camp	Louisiana
Katrina EFS4	Mississippi
Hurricane Katrina	Georgia
Hurricane Rita	Texas
Hurricane Rita-Reliant Stadium	Texas
Marietta Mob Center -Katrina	Georgia
Katrina -Saints Practice Field Camp	Louisiana
Hurricane Rita -Lufkin	Texas
Hurricane Rita Beaumont	Texas
Katrina -LA State Assistance	Louisiana
Katrina St Gabriel D-Mort	Louisiana
Wilma Homestead	Florida
Hurricane Wilma Support	Georgia
Katrina Recovery	Mississippi
Hurricane Wilma Jacksonville	Florida
Katrina AL/MS Coordination	Alabama
Katrina Gulfport	Mississippi
Wilma EFP-DPT	Florida
Pite Community Burket	Lautatana

Louisiana

Rita-Cameron Parish

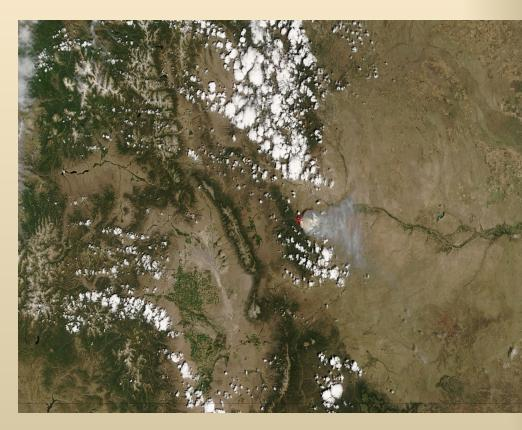
### SAN ISABEL NF RX BURNING (SULLIVAN)





# MASON FIRE (SAN CARLOS RD)





**SPACE SATELITE**